







WELCOME TO NINER



NINER WAS FOUNDED IN 2005 ON THE PREMISE THAT THE RIGHT BIKE CAN MAKE RIDING ON DIRT BETTER. AFTER EXPERIENCING THE BENEFITS OF 29ER WHEELS, WE WANTED TO SHARE THE STOKE WITH RIDERS EVERYWHERE.

MORE THAN A DECADE LATER, WE STILL LOVE RIDING ON THE DIRT, NO MATTER IF IT'S ON A GRAVEL BIKE OR MOUNTAIN BIKE. WE STRIVE TO MAKE THAT RIDE THE BEST POSSIBLE. WE MAKE THINGS RIGHT AND WE USE TECHNOLOGY THAT WORKS. AND WE GIVE BACK TO THE SPORT BY SUPPORTING ADVOCACY ORGANIZATIONS AT LOCAL AND GLOBAL LEVELS.

WE MAKE RIDING ON DIRT BETTER, PERIOD. OUR SUSPENSION DESIGNS, FRAME FEATURES, CRAFTSMANSHIP, RIDER SUPPORT, ADVOCACY, AND FRIENDLY CULTURE ALL CONTRIBUTE TO THIS GOAL.

WELCOME TO THE NINERD FAMILY!

CHRIS SUGAI PRESIDENT / FOUNDER







COMMITTED TO DIRT



AT NINER, WE ARE COMMITTED TO DIRT IN EVERY SENSE OF THE PHRASE. WE RIDE ON DIRT. OUR BIKES ARE MADE FOR DIRT. WE ADVOCATE FOR PLACES TO RIDE ON DIRT. DIRT IS IN THE DETAILS OF THE WORK WE DO. DIRT IS THE HARD WORK OF DOING THINGS THE RIGHT WAY, FOR THE RIGHT REASONS. DIRT IS THE PLANET WE LIVE ON.

COMMITMENT MEANS BEING LOYAL TO A CAUSE WORTHY ENOUGH TO JUSTIFY DEDICATING TIME AND ENERGY TOWARD. RIDING AND BEING OUTDOORS ISN'T JUST A HOBBY FOR OUR SPARE TIME. WE MAKE TIME IN OUR LIVES BECAUSE BEING OUT ON THE DIRT MATTERS.

OUR LOVE OF DIRT IS A WAY OF LIFE. AND WE KNOW YOU'RE COMMITTED TOO, WHICH IS WHY IT'S OUR JOB TO MAKE THE BEST BIKES THAT WILL GET YOU OUTSIDE AND ON DIRT.

WE'RE COMMITTED TO OUR RIDERS. WE'RE #COMMITTEDTODIRT.







:ADVOCACY



WHAT GOOD IS A KICK-ASS OFF-ROAD BIKE WITHOUT A PLACE TO RIDE IT? YEAH, THAT'S WHAT WE THOUGHT, TOO. NO DAMN GOOD AT ALL. SO WE PUT OUR TIME, MONEY, AND ENERGY TOWARD SAVING THE PLACES WHERE WE AND OUR BIKES ARE THE HAPPIEST - OUT IN NATURAL SPACES AND ON THE TRAILS.

NINER SUPPORTS ACCESS TO AND PRESERVATION OF SHARED SPACES FOR OUTDOOR RECREATION OF ALL TYPES. WE ADVOCATE FOR TRAILS, PUBLIC LANDS, DIRT ROADS, OPEN SPACE, AND IMPROVED RIDING OPPORTUNITIES IN CITIES AND TOWNS. WE SUPPORT GLOBAL, NATIONAL AND LOCAL ORGANIZATIONS THAT WORK TOWARD THESE GOALS, BECAUSE WE THINK THE GOOD LIFE INCLUDES SPENDING QUALITY TIME OUTSIDE, AWAY FROM DESKS, TRAFFIC, AND ANY OBLIGATIONS OTHER THAN KEEPING IT RUBBER SIDE DOWN.











KYLE WARNER

WE ARE PROUD TO SUPPORT SOME OF THE BEST OFF-ROAD ATHLETES IN THE WORLD. WE PARTNER WITH ATHLETES THAT EMBODY THE SPIRIT OF NINER, PEOPLE WHO ARE COMMITTED TO DIRT, TO HAVING FUN OUTSIDE, TO INSPIRING AND HELPING OTHERS FIND ENJOYMENT IN RIDING BIKES OFF THE BEATEN PATH.

DON'T BE SHY, GO SAY "HI!" IF YOU SEE A NINER ATHLETE AT RACES OR FESTIVALS, KNOW THAT THEY ENJOY TALKING ABOUT BIKE STUFF AS MUCH AS YOU DO. WE BELIEVE THAT THE WAY TO IMPROVE OUR BIKES IS THROUGH LISTENING TO THE PEOPLE THAT KNOW THEM BEST - THE NINER COMMUNITY.

:MOUNTAIN BIKES



WIDE, FULL OPEN

Q niner

REBORN WITH 170MM OF STABLE CVA SUSPENSION, A 180MM-TRAVEL FOX 38 FORK, ADJUSTABLE GEOMETRY, INCREASED FRAME STIFFNESS, AND OUR SIGNATURE RDO CARBON FIBER, THE NEW GENERATION OF WFO 9 RDO IS AN ENDURO-READY BRAWLER WITH THE PEDALING PROWESS TO GET YOU TO THE TOP IN STYLE. MORE THAN A DECADE AFTER OUR FIRST W.F.O. 9 DEFINED THE CATEGORY AND SET A BENCHMARK FOR WHAT A LONG-TRAVEL 29ER COULD DO, THE NEW WFO 9 RDO DRAWS ON OUR YEARS OF 29ER EVOLUTION TO ESTABLISH A NEW PARADIGM OF UNBRIDLED, BIG-WHEEL DOMINATION.



ALL THE ROCK-SMASHING AND BERM-SLAPPING DOWNHILL CAPABILITY OF A 170MM TRAVEL 29ER IS FULLY EXPRESSED IN THIS NEW WFO 9 RDO. YET ANY DETECTABLE TRACE OF THE DREADED "CLIMBING COMPROMISES" CHROMOSOME IS EDITED OUT. A 64-DEGREE HEAD TUBE ANGLE COMBINED WITH THE LOW BB AND LONG TOP TUBE SCREAM "STABILITY" EVEN AT EYE-WATERING SPEEDS. THE WHEELBASE ISN'T SO RANGY AS TO PREVENT TIGHT, UPHILL TRANSITIONS WHEN THE NEED ARISES. AND A 77-DEGREE SEAT TUBE ANGLE KEEPS YOUR WEIGHT CENTERED OVER THE BOTTOM BRACKET FOR COMPOSED CLIMBING. IF YOUR DAILY DOSE OF DIRT INCLUDES MORE PEDALING, TIGHTER CORNERS, AND SNEAKY SNIPER ROCKS, YOU MIGHT WANT A HIGHER BOTTOM BRACKET AND STEEPER HEAD TUBE ANGLE. NOT TO WORRY - THE BUILT-IN FLIP-CHIP SEATSTAY PIVOTS ALLOW RIDERS TO RAISE THE BB BY A FULL 9MM AND STEEPEN THE GEOMETRY BY 0.7 DEGREES.

AT THE HEART OF OUR WFO 9 RDO IS THE CONSTANTLY VARYING ARC (CVA) SUSPENSION SYSTEM. THE FIRST SUSPENSION LAYOUT MADE SPECIFICALLY FOR 29ERS, CVA DEBUTED IN 2008 AND HAS BEEN THE CORE OF NINER'S DNA EVER SINCE. OUR CVA FUNDAMENTALS ARE ROCK SOLID: IT'S STABLE YET SUPPLE WHILE CLIMBING AND PEDALING; GOING DOWNHILL, IT'S SENSITIVE AND SUPPORTIVE; IT'S CONSISTENT AND CONTROLLED IN EVERY PHASE OF TRAVEL. ON THE WFO, A TRUNNION MOUNT SHOCK ADDS WIDTH (AND THEREFORE STIFFNESS) TO THE FRAME AND LINKAGE. THE SHOCK BOLTS DIRECTLY TO THE ROCKER LINK WITH BEARINGS AT THE INTERFACE. THIS ALLOWS FOR EXTRA-SMOOTH ARTICULATION THROUGH THE ENTIRE ROCKER SWEEP OF 40-DEGREES DURING SUSPENSION TRAVEL.





THE 9 THINGS YOU NEED TO KNOW:

- 1. 170mm of tuned CVA rear suspension paired with 180mm fork travel.
- 2. Clearance for contemporary 29x2.6" tires.
- 3. Modern enduro geometry with flip chips to raise the BB.
- 4. Smoother, straighter full-sleeve internal cable routing for superior shifting performance.
- 5. Wide and stiff Rib Cage main triangle for precise handling.
- 6. Durable, long-lasting Enduro Max Black Oxide pivot bearings.
- 7. Trunnion shock mount for smooth articulation and added stiffness.
- 8. Refined suspension curve for supportive pedaling and bottomless descending.
- 9. Lifetime warranty.

RIP YOUR NEXT RIDE

19UIUO

THE REIMAGINED RIP 9 RDO 29 IS OUR CLASSIC, MID-TRAVEL 29ER TRAIL BIKE - THE ONE BY WHICH ALL OTHERS ARE MEASURED. BUILT WITH NINER'S 29ER KNOW-HOW, MODERN TRAIL BIKE HANDLING, AND 140MM OF TUNED CVA SUSPENSION, THIS RIP WILL REDEFINE YOUR RIDE. IT'S GOT THE RIGHT SUSPENSION TO KEEP YOU FEELING CONFIDENT AND CAPABLE IN THE FACE OF CHALLENGING DESCENTS. YET IT'S BUILT TO PEDAL EFFICIENTLY NO MATTER HOW SHARPLY THE TERRAIN TURNS SKYWARD. ROLL IN PEACE - ASCEND ANY UPHILL WITH EASE, YET CARVE ANY DOWNHILL WITH CONFIDENCE.

RIP9 RD0 29

THE RIP 9 RDO IS A DO-IT-ALL TRAIL BIKE THAT HITS THE SUSPENSION SWEET SPOT. THANKS TO OUR PATENTED CONSTANTLY VARYING ARC (CVA) DESIGN, 100% OF YOUR PEDALING EFFORT DRIVES THE BIKE FORWARD. THE CVA SYSTEM IS BUILT TO BE SUPPLE YET STABLE UNDER POWER, CONTROLLING UNWANTED SUSPENSION MOVEMENT WITH CALIBRATED ANTI-SQUAT. YET IT'S ACTIVE ENOUGH TO MAINTAIN EFFECTIVE TRACTION NO MATTER THE TERRAIN. GOING DOWN, IT'S CONSISTENT AND CONTROLLED IN EVERY SITUATION. WITH A LEVERAGE RATIO KEEPING IT SENSITIVE TO SMALL BUMP INPUTS, YET SUPPORTIVE IN THE MID-STROKE, THE RIP 9 RDO IS PERFECTLY BALANCED, OFFERING ACTIVE, GROUND-HUGGING TRACTION WHEN YOU NEED IT MOST.

THE FRAME FEATURES OUR RIB CAGE CONSTRUCTION FOR LATERAL STIFFNESS PLUS WIDE, FLAT TUBE SHAPES THAT RESIST TORSION. THE RESULT? A MORE ACCURATE, PRECISE RIDE GOING DOWNHILL AND AN EFFICIENT, QUICK CLIMBING PLATFORM GOING UP. OUR CONTEMPORARY TRAIL BIKE GEOMETRY BRINGS PREDICTABLE, PRECISE HANDLING, PLUS A FLIP CHIP TO DROP THE BOTTOM BRACKET AND SLACK OUT THE CHASSIS, IN CASE YOUR LOCAL TRAIL NETWORK INCLUDES THE OCCASIONAL PUCKER-UP DROP-IN. WITH FULL SLEEVE INTERNAL CABLE ROUTING, GENEROUS STANDOVER CLEARANCE, LIGHTWEIGHT RDO CARBON FIBER CONSTRUCTION, AND ROOM FOR LONG DROPPER POSTS, THE RIP 9 RDO IS A VERSATILE WHIP, READY TO RALLY NO MATTER WHAT THE RIDE BRINGS.





THE 9 THINGS YOU NEED TO KNOW:

- 1. 140mm of stable yet supple CVA suspension with 150mm fork travel.
- 2. Available in dedicated 29er and 27.5er versions.
- 3. Contemporary trail bike geometry: 66-deg head angle, 75.8-deg seat angle.
- 4. Flip chip geometry adjustment for even MORE cowbell.
- 5. Wide and stiff Rib Cage main triangle for precise handling.
- 6. Durable, long-lasting Enduro Max Black Oxide pivot bearings.
- 7. Clearance for 2.6-inch tires, plus whatever mud they wanna drag along with 'em.
- 8. Refined suspension curve for sensitive early stroke and supportive mid-stroke.
- 9. Lifetime warranty.

REDEFINE YOUR RIDE

WELCOME TO THE FIRST NINER BUILT SPECIFICALLY FOR 27.5-INCH WHEELS. IT BRINGS 140MM OF RE-TUNED, PATENTED CONSTANTLY VARYING ARC SUSPENSION, PLUS AN ADDED DOSE OF AGILITY AND PLAYFULNESS TO NINER'S SIGNATURE TRAIL BIKE. WITH RIB CAGE FRAME CONSTRUCTION FOR ADDED FRAME STIFFNESS, FULL SLEEVE INTERNAL CABLE ROUTING, GENEROUS STANDOVER CLEARANCE, HIGH/LOW FLIP-CHIP GEOMETRY, AND ROOM FOR LONG DROPPER POSTS, THIS RIP WILL REDEFINE YOUR RIDE.

RIP 9 RDO 27.5

WHY THE SMALL WHEELS, AFTER A DECADE-LONG COMMITMENT TO 29ERS? RIDERS TOLD US THEY LOVE THE SUPPLE YET STABLE, CONSISTENT AND CONTROLLED BEHAVIOR OF OUR PATENTED CVA SUSPENSION. BUT THEY WANT MORE STANDOVER CLEARANCE, LESS ROTATING WEIGHT, AND THE FAST HANDLING, QUICK-DRAW AGILITY OF 27.5-INCH WHEELS. SO RATHER THAN COMPROMISING ONE OF OUR TOP-TIER 29ERS BY STUFFING IT WITH SMALLER WHEELS AND SOME SPACERS, WE SET OUT TO BUILD THE MOST BADASS NON-NINER NINER WE COULD IMAGINE.

THE RESULT? ALL THE STRAIGHT AHEAD TRAIL BIKE BEHAVIOR OF OUR CLASSIC RIP 9 RDO, PLUS A SPLASH OF POPPY PLAYFULNESS THAT THE 27.5 WHEEL SIZE IS KNOWN FOR. MID-CARVE LINE ADJUSTMENT? NO PROBLEM. RAIN RUT TO ROOT GAP TO TIRE TAP? SURE, WHY NOT? POINT AND PLOW THROUGH THE ROCK GARDEN, OR FIND A LIP AND LOFT IT ACROSS? IT'S TOTALLY UP TO YOU.

ALL THE FEATURES OF OUR FLAGSHIP RIP 9 RDO CAN BE FOUND ON THE SIBLING, 27.5 VERSION. ENDURO MAX BLACK OXIDE PIVOT BEARINGS ARE SMOOTH AND STOUT, SEALED AGAINST THE WORST WEATHER CONDITIONS. GENEROUS FRAME CLEARANCE TO FIT UP TO .8-INCH TIRES. AND OUR SIGNATURE, MODERN TRAIL BIKE GEOMETRY (66-DEG HEAD TUBE ANGLE, 75.8-DEG SEAT TUBE ANGLE) WITH A FLIP CHIP IF NEEDED TO SLACK THE BIKE DOWN FOR MORE DESCENDING DUTY.





THE 9 THINGS YOU NEED TO KNOW:

- 1. 140mm of stable yet supple CVA suspension with 150mm fork travel.
- 2. Available in dedicated 29er and 27.5er versions.
- 3. Contemporary trail bike geometry: 66-deg head angle, 75.8-deg seat angle
- 4. Flip chip geometry adjustment for even MORE cowbell.
- 5. Wide and stiff Rib Cage main triangle for precise handling.
- 6. Durable, long-lasting Enduro Max Black Oxide pivot bearings.
- 7. Clearance for 2.6-inch tires, plus whatever mud they wanna drag along with 'em.
- 8. Refined suspension curve for sensitive early stroke and supportive mid-stroke.
- 9. Lifetime warranty.

CLEARED FOR TAKEOFF

O NINE



IJĦ

OUR REDESIGNED JET 9 RDO RATCHETS UP THE FUN FACTOR WHEN IT'S TIME TO FLY, BUT IT DOESN'T BITE BACK DURING YOUR CLIMB TO CRUISING ALTITUDE. IT'S OUR MOST POPULAR MOUNTAIN BIKE AND IT CONSISTENTLY EARNS ACCOLADES FROM MEDIA REVIEWERS, EVERYDAY RIDERS, AND NINER ATHLETES ALIKE. WHEN MOUNTAIN BIKERS TELL US THEY WANT ONE BIKE THAT DOES EVERYTHING WELL, WE STEER THEM TOWARD THE 120-MM TRAVEL JET 9 RDO 29ER. BY BLENDING THE PEDALING CHOPS OF A CROSS-COUNTRY BIKE WITH THE SUSPENSION BEHAVIOR AND GEOMETRY CHARACTERISTICS OF A MODERN TRAIL BIKE, WE'VE CREATED THE MOST VERSATILE BIKE IN THE NINER LINEUP. PEDALING UPHILL IS LIMITED ONLY BY YOUR LEGS AND LUNGS. OUR SIGNATURE CVA SUSPENSION LEAVES NO OUNCE OF EFFORT NOR WATT OF POWER WASTED. YET FLIPPING AROUND AND FLOATING BACK DOWN, YOUR DESCENT IS TURBULENCE FREE. THE TRUNNION MOUNT FOX FLOAT-X REAR SHOCK RIDES ON BEARINGS IN THE ROCKER LINK TO MAINTAIN ULTRA-SUPPLE SMALL BUMP SENSITIVITY. COMBINED WITH SOLID MID-STROKE SUPPORT TO SAVE FULL TRAVEL FOR WHEN YOU REALLY NEED IT, THE JET 9 RDO IS A SMOOTH FLYER IN ANY SITUATION.

OUR FRAME GEOMETRY TRANSLATES TO MODERN TRAIL MANNERS WHEN YOU NEED THEM MOST. THE ROOMY COCKPIT OFFERS COMFORTABLE REACH AND QUICK HANDLING TO NAVIGATE ANY AIRSPACE. A SLACK, 66.5-DEGREE HEAD TUBE ANGLE AND LONG WHEELBASE CONTRIBUTE STABILITY AND SELF-CONFIDENCE WHEN DROPPING INTO STEEP DESCENTS. KEEPING YOUR POWERPLANT POSITIONED WELL OVER THE PEDALS, A 76-DEGREE SEAT TUBE ANGLE PAIRS NICELY WITH SHORT CHAINSTAYS, SO THE JET 9 RDO WON'T HESITATE WHEN CRAWLING UP THE CRUX OF YOUR FAVORITE TESTPIECE TRAIL.





THE 9 THINGS YOU NEED TO KNOW:

- 1. 120mm of tuned CVA rear suspension paired with 130mm fork travel.
- 2. Clearance for contemporary 29x2.6" tires
- 3. Modern trail geometry with flip chips for lower, slacker geo adjustment.
- 4. Smooth, straight full-sleeve internal cable routing for superior shifting performance.
- 5. Frame features like Universal Derailleur Hanger (UDH) and bottle cage mount inside the front triangle.
- 6. Double row Enduro MAX Black Oxide rocker link bearings add stiffness.
- 7. Trunnion shock mount for smooth articulation and added stiffness.
- 8. Refined suspension curve for supportive pedaling and bottomless descending.
- 9. Lifetime warranty.

RECORD KNOWN TIME

LAPPING THE RACE COURSE OR KNOCKING OUT AN ALL-DAY EPIC, THIS ROCKET IS READY TO LAUNCH. BUILT FOR MARATHON MISSIONS AND DOWNCOUNTRY TRAIL-TAMING ALIKE, OUR VAUNTED 90MM REAR TRAVEL RKT 9 RDO IS DRESSED WITH A 120MM SUSPENSION FORK, A TRAIL FRIENDLY PARTS PICK, AND SLACKER GEOMETRY. IT'S A PEDAL-FRIENDLY RACE BIKE THAT IS NOT AFRAID TO GET ROWDY. THANKS TO 90MM OF EFFICIENT CVA REAR SUSPENSION. YOU'LL BE FIRST UP THE CLIMBS, YET PAY NO PENALTY GOING DOWN. THIS RKT 9 RDO IS FAST ENOUGH TO MIX IT UP IN A MARATHON YET FUN ENOUGH FOR AN ALL-DAY EPIC THE MORNING AFTER. YOU CAN CONFIDENTLY ATTACK THE COURSE BOTH UPHILL AND DOWNHILL ON THIS LIGHTWEIGHT CARBON XC BIKE.

RKT9 RDO/RS

XVW

IF PURE VELOCITY IS YOUR ONLY GOAL, THE LEGENDARY RKT 9 RDO RS IS MADE TO GET YOU THERE - FAST. IN THE RS (RACE SPEC) VERSION, OUR 90-MM TRAVEL RKT 9 RDO XC FRAMESET IS PAIRED WITH A 100MM-TRAVEL FORK AND REMOTE LOCKOUTS FRONT AND REAR FOR MAXIMUM EFFICIENCY. THIS SINGLETRACK ROCKET IS PURPOSE-BUILT FOR RACE-DAY MISSIONS AND LOFTY PODIUM LANDINGS. ITS LIGHTING-FAST, AGILE FRAME GEOMETRY AND STIFF, RESPONSIVE RDO CARBON FIBER CONSTRUCTION ARE MADE FOR MEDALING.

KEEPING YOUR WHEELS TRACKING THE GROUND AS IT BLURS BENEATH YOU IS NINER'S CONSTANTLY VARYING ARC (CVA) SUSPENSION DESIGN. IT IS A SHORT DUAL-LINK, FOUR BAR SYSTEM UNIQUE TO NINER. DEVELOPED IN HOUSE AND PATENTED, IT'S BUILT TO BE SUPPLE YET STABLE, CONTROLLING UNWANTED SUSPENSION MOVEMENT WITH CALIBRATED ANTI-SQUAT, YET REMAINING ACTIVE WHILE CLIMBING AND DESCENDING. TUNED SPECIFICALLY FOR THE RKT 9 RDO TO BE HYPER EFFICIENT, IT'S ACTIVE ENOUGH TO TRACK TERRAIN YET STABLE ENOUGH TO WRING EVERY WATT OF POWER FROM THE PEDALS, WITHOUT ANY WASTED MOVEMENT.





THE 9 THINGS YOU NEED TO KNOW:

- 1. Race Day Optimized (RDO) carbon fiber construction is light, strong, and tough.
- 2. 90mm of efficient, race-tuned CVA rear suspension.
- 3. Trail ready 120mm suspension fork and slacker geometry. (100mm RS version)
- 4. Enduro MAX Black Oxide pivot bearings are smooth and long-lasting.
- 5. Full sleeve internal cable routing makes maintenance easy.
- 6. Ready for Di2 electronic shifting with internal battery compartment.
- 7. Clearance for 29x2.3" tires.
- 8. Lightweight aluminum suspension rocker links.
- 9. Lifetime warranty.

Sizes available: XS, SM, MD, LG, XL

AIR 9 RDO

TOK V



Careful and the second second

AND DATE

States .

LIGHTER AND BRIGHTER

OUR FLAGSHIP CARBON FIBER HARDTAIL IS NINER'S PUREST EXPRESSION OF LIGHT, STIFF, RACE DAY OPTIMIZED CARBON FIBER. THIS EFFICIENT YET COMPLIANT FRAME MAKES THE MOST OF CARBON'S UNIQUE PROPERTIES TO GIVE YOU THE BEST RIDE, NO MATTER IF YOU'RE GUNNING FOR A PODIUM OR CRUISING LOCAL SINGLETRACK. WITH A VERSATILE PF30 BOTTOM BRACKET SHELL, YOU CAN SET IT UP FULLY GEARED OR KEEP THINGS SIMPLE AND QUIET WITH AN ECCENTRIC BOTTOM BRACKET AND SINGLE REAR COG.

THE AIR 9 RDO FRAME FEATURES BOLD, OVERSIZED FRAME TUBES FOR PRECISE, EFFICIENT HANDLING. BUT TO KEEP THE RIDE SMOOTH, SLEEK SHAPES ALONG THE LENGTH OF THE COCKPIT AND SEATSTAYS ARE SLENDER AND SUBTLY CURVED. THROUGH THE SEAT POST INSERTION ZONE, THE TOP TUBE FLOWS SMOOTHLY INTO THE SEAT STAYS WHICH ALLOWS THE 27.2MM SEATPOST TO FLEX REARWARD, INCREASING RIDER COMFORT.

IF ULTRALIGHT SIMPLICITY, CLEAN APPEARANCES, AND A HARD WORKOUT ARE YOUR JAM, THE AIR 9 RDO IS EASY TO CONVERT TO A SINGLESPEED DRIVETRAIN. INSTALL OUR PATENTED BIOCENTRIC 30 ECCENTRIC BOTTOM BRACKET AND CHAIN TENSIONING BECOMES A NON-ISSUE. WE'VE BEEN PURIST MOUNTAIN BIKERS FROM THE EARLY DAYS OF 29-INCH WHEELS AND THIS FRAME HAS ALWAYS BEEN POPULAR FOR ITS EASY, LIGHTWEIGHT SINGLESPEED CAPABILITY.





THE 9 THINGS YOU NEED TO KNOW:

- 1. Race Day Optimized carbon fiber construction
- 2. Clearance for 29x2.1" tires.
- 3. PF30 bottom bracket for ultimate drivetrain configuration versatility.
- 4. 100mm suspension fork with remote lockout.
- 5. Compliant, comfortable ride, with efficient pedaling performance
- 6. Integrated frame protection.
- 7. Partially internal cable routing, with Di2 compatibility
- 8. Two bottle cage mounts in front triangle.
- 9. Lifetime warranty.

Sizes available: XS, SM, MD, LG, XL



STEEL IS REAL

THERE'S A NEW BIKE IN TOWN, MADE FROM RUGGED, RELIABLE REYNOLDS 853 STEEL. IT'S BUILT TO LAST AND NOT LET YOU DOWN. WHEN YOU'RE GRINDING UP THE STEEPS, BOMBING DOWN THE BACKCOUNTRY, AND CRANKING OUT FINAL MILES AS THE SUN SINKS INTO THE HORIZON, YOU NEED A BIKE YOU CAN TRUST. A COMFORTABLE, CAPABLE, HAND-WELDED BIKE MADE FROM PROVEN, AIR-HARDENED, HEAT TREATED STEEL.

WITH SPORTY "TRAIL COUNTRY" GEOMETRY, SIMPLE EXTERNAL CABLE ROUTING, A 120MM SUSPENSION FORK, AND CARGO MOUNTS ON ALMOST EVERY FRAME TUBE, EVERYTHING FROM BACKYARD BIKEPACKING TO GLOBAL SINGLETRACK DOMINATION IS WITHIN REACH. THE SIR 9 IS PERFECT FOR JUST ABOUT ANY TYPE OF RIDING, NO MATTER HOW LONG OR SHORT. IT'S A BUTT KICKING, GRIN-INDUCING LUNCH RIDE LAUNCH PAD WHEN YOU ONLY HAVE 30 MINUTES TO BURN IN THE BACK LOT. IT'S ALSO IDEAL FOR MULTI-DAY BACKCOUNTRY MISSIONS. AND IT'S MADE TO MAKE YOU HAPPY THE MINUTE YOU THROW A LEG OVER IT.

REYNOLDS 853 STEEL IS KNOWN FOR STRENGTH AND DURABILITY. IT ACTUALLY HARDENS AFTER WELDING, ALLOWING US TO USE A LITTLE LESS MATERIAL IN THE WELD ZONES. THE WEIGHT SAVINGS IS ONE THING, BUT MORE IMPORTANTLY, THINNER FRAME TUBES MAKE FOR A SNAPPY, COMFORTABLE RIDE. FURTHERMORE, WE CAN WELD MORE INTRICATE SHAPES, LIKE SEAT STAY YOKES TO ACCOMMODATE EITHER 29" OR 27.5" TIRES, WITH MUD CLEARANCE TO SPARE. AND WE CAN ADD FIXED MOUNTS FOR BOTTLES, BAGS, CARGO RACKS, AND MORE. THE ONLY LIMITATION TO YOUR POTENTIAL ADVENTURES IS YOUR IMAGINATION.



THE 9 THINGS YOU NEED TO KNOW:

- 1. Hand welded, air-hardened Reynolds 853 steel frame
- 2. Sporty, "trail country" geometry with 68-degree head tube and 74-degree seat tube.
- 4. Tire clearance for 29x2.3" or 27.5x2.6" tires.
- 5. Threaded frame mounts for custom bags, racks, fenders, and water bottles.
- 6. 120mm travel suspension fork.
- 7. Simple, easy to service external cable routing.
- 8. PF30 bottom bracket is easy to adapt to multiple drive train configurations
- 9. Lifetime warranty.

Sizes available: SM, MD, LG, XL

:AIR 9

BUIN

ELEVATE YOUR ATTITUDE

GET CROSS-COUNTRY QUICKNESS WITH A TOUGH-GUY TRAIL BIKE ATTITUDE IN THIS AFFORDABLE, ACCESSIBLE ALUMINUM HARDTAIL. IF A CROSS-COUNTRY RACE BIKE MET A RUGGED TRAIL BIKE IN THE WOODS, THEIR LOVE CHILD MIGHT LOOK A LOT LIKE OUR AIR 9 ALUMINUM HARDTAIL. THIS POPULAR MOUNTAIN BIKE BLENDS THE AGILITY AND EFFICIENCY OF A PEDAL-FRIENDLY XC BIKE WITH THE VERSATILITY, TOUGHNESS, AND CAPABILITY OF A ROWDY TRAIL RIG.

WITH BOOST 148 HUB SPACING, A 120MM-TRAVEL SUSPENSION FORK, AND MODERN FRAME GEOMETRY, THE AFFORDABLE AIR 9 IS RESPONSIVE AND PLAYFUL. OUR HYDROFORMED 6061-T6 ALUMINUM KEEPS IT COMFORTABLE ENOUGH FOR ALL DAY RIDING AND STILL QUICK ENOUGH TO PIN IT AT THE RACES. ONE OF WHAT WE CALL OUR "TRAIL-COUNTRY" BIKES, THE AIR 9 FRAME GEOMETRY IS EQUALLY ADEPT ON SPORTY SINGLETRACK AND STEEP SLOPES ALIKE. ADD FRAME CLEARANCE TO SUIT 29X2.4" OR 27.5X 2.8" TIRES, AND ALMOST ANY HUMAN POWERED APPLICATION FEELS WITHIN REACH.

AS WITH ITS CARBON FIBER COUSIN, THE VENERABLE AIR 9 RDO, THE STURDY ALUMINUM AIR 9 RELIES ON A PF30 BOTTOM BRACKET SHELL. EASILY ADAPTABLE TO ANY BEARING SYSTEM AND DRIVE TRAIN, THIS ALSO GIVES OUR RIDERS THE FREEDOM TO INSTALL OUR VERY OWN, PATENTED BIOCENTRIC 30 ECCENTRIC BB INSERT FOR THE SAKE OF A SINGLESPEED CONFIGURATION. BY ROTATING WITHIN THE FRAME'S BB SHELL, BIOCENTRIC 30 ALLOWS THE CRANKARMS TO MOVE FORWARD OR BACK AS NEEDED TO TIGHTEN OR LOOSEN THE CHAIN ON A SINGLESPEED DRIVETRAIN.





THE 9 THINGS YOU NEED TO KNOW:

- 1. Lightweight, hydroformed and welded 6061 T-6 aluminum frame.
- 2. Easy to service, partially internal cable routing.
- 3. Versatile PF30 bottom bracket.
- 4. Tire clearance for 29x2.4" or 27.5x2.8" tires.
- 5. Five frame sizes to fit any rider
- 6. 120mm suspension fork and trail-ready geometry.
- 7. Boost hub spacing front and rear
- 8. 30.9mm seatpost
- 9. Lifetime warranty

Sizes available: XS, SM, MD, LG, XL

:GRAVEL BIKES



MAGIC CARPET RIDE

Anne

THIS, THE WORLD'S FIRST FULL-SUSPENSION GRAVEL BIKE, IS NOT JUST A CROSS COUNTRY MOUNTAIN BIKE WITH DROP BARS. IT'S A DEDICATED GRAVEL BIKE MADE TO GO FARTHER AND FASTER, WITH MORE CONFIDENCE, COMFORT, AND CONTROL ON DIRT SURFACES. THE GEOMETRY, FIT, AND SUSPENSION PERFORMANCE ARE OPTIMIZED FOR PEDALING LONG MILES ON GRAVEL. BY SUSPENDING THE BIKE AND RIDER WITH A HIGH-PERFORMANCE, INFINITELY TUNABLE CVA SUSPENSION SYSTEM, WE'VE USHERED IN A NEW ERA OF GRAVEL RIDING. FASTER WITH MORE CONTROL. FARTHER WITH MORE COMFORT. AND MORE FUN, THANKS TO CONFIDENT HANDLING.

TROSP

:MCR 9 RDO

THE MCR 9 RDO IS MORE THAN A GRAVEL BIKE. IT DOESN'T SKITTER AND SKATE NERVOUSLY THROUGH CORNERS. IT DOESN'T BUCK YOU OUT OF THE SADDLE WHEN PEDALING THROUGH WASHBOARDED ROADS AND ROUGH ROADS. WHY? BECAUSE IT DOESN'T RELY SIMPLY ON TIRE PRESSURE AND UNDAMPED, UNTUNABLE FRAME FLEX FOR SUSPENSION. THANKS TO THE CVA SUSPENSION, IT ENCOURAGES SITTING DEEP IN THE SADDLE AND PEDALING POWERFULLY THROUGH CHOPPY TERRAIN. IT HUGS THE GROUND AND TRACKS CORNERS LIKE A SLOT CAR. IT'S CONFIDENT AND PLANTED FOR HIGH SPEED DESCENTS.

NO MATTER IF RACING OR WORLD TRAVEL ARE ON YOUR AGENDA, THE MCR 9 RDO BRINGS MORE TO THE TABLE THAN ANY OTHER GRAVEL BIKE ON THE MARKET. IT'S GOT FITMENT FOR CUSTOM FRAME BAGS, FENDERS, AND MORE. IT'S ADAPTABLE TO MULTIPLE DRIVETRAIN CONFIGURATIONS INCLUDING SINGLE AND DOUBLE CHAINRINGS. IT HAS INTERNAL CABLE ROUTING, INCLUDING FOR DROPPER POSTS.

SO IF YOU WANT AN ENTIRELY NEW OUTLOOK ON GRAVEL, ONE THAT MARRIES THE CONFIDENCE AND COMFORT OF A MOUNTAIN BIKE WITH THE EFFICIENCY AND FIT OF A GRAVEL BIKE, HOP ON THIS MAGIC CARPET FOR THE RIDE OF YOUR LIFE.





THE 9 THINGS YOU NEED TO KNOW:

- 1. 50mm of stable yet supple CVA suspension with refined curve for small bump performance and full travel.
- 2. Rear shock lockout with handlebar remote; fork lockout.
- 3. RDO carbon fiber main frame and rear triangle with forged, 1-piece linkages.
- 4. Integrated rear fender protects suspension components.
- 5. 11 fixed mounting points for frame bags, bottles, and more.
- 6. Removable front derailleur mount.
- 7. Durable, long-lasting Enduro Max "Black Oxide" pivot bearings.
- 8. Clearance for 700x50c and 650b x 2.0 tires.
- 9. Lifetime warranty.

Sizes available: 53cm, 56cm, 59cm



THE ROAD LESS TRAVELED

THIS GRAVEL BIKE IS LIGHT, DONE RIGHT. A CARBON FIBER RECIPE WITH STYLE AND SOUL. RATHER THAN BUILDING A NO-FUN, NO-FRILLS, UBER-LIGHT AND TOO-STIFF CARBON CHASSIS FOR OUR RLT 9 RDO, WE BUILT YOU A BIKE THAT YOU'LL WANT TO RIDE ALL THE TIME TO ANY PLACE. WITH 50C TIRE CLEARANCE, MULTIPLE FITMENTS FOR ACCESSORIES AND CARGO, PLUS SLICK FRAME FEATURES AND A SMOOTH RIDE, YOU CAN PEDAL IT AND BE HAPPY ANYWHERE AND EVERYWHERE, NOT JUST ON YOUR STRAVA SEGMENTS.

CARBON FIBER GETS ALL THE CREDIT THESE DAYS. IT'S LIGHT, STIFF, AND INFINITELY VARIABLE IN TERMS OF SHAPES AND SIZES. BUT IT'S LIKE TOMATO SAUCE - THERE'S MORE TO IT THAN THE TOMATOES AND WHERE THEY WERE GROWN. AS LIFELONG GRAVEL (AND PASTA) ADDICTS, WE'RE EXPERTS AND FINDING THE INGREDIENTS TO MAKE CARBON FIBER THE RIGHT WAY FOR EVERY ADVENTURE WE CAN ENVISION. AS SUCH, WE ADD A HEALTHY DOSE OF SOUL TO OUR IN-HOUSE RDO CARBON FIBER RECIPE.

YES, THE RLT 9 RDO IS LIGHT ENOUGH, STIFF ENOUGH, AND STRONG ENOUGH TO SATISFY THE MOST SELECTIVE GRAVEL RACERS. WE'RE HAPPY TO BOAST MULTIPLE RACE WINS AT THE MOST PRESTIGIOUS GRAVEL EVENTS AROUND THE WORLD. BUT MORE IMPORTANTLY, WE BUILD COMFORT, COMPLIANCE, AND A FULLY FEATURED FRAME TO MAKE EVEN THE MOST MUNDANE MIDDAY RIDES MORE FUN AND TO BRING CROSS-CONTINENTAL EXCURSIONS INTO THE REALM OF POSSIBILITY.





THE 9 THINGS YOU NEED TO KNOW:

- 1. RDO carbon fiber frame with end-to-end, full sleeve internal cable routing.
- 2. RDO carbon fiber fork with internal brake hose and front hub dynamo routing.
- 3. 26 integrated, fixed mounting points for bottles, bags, lights, fenders and racks.
- 4. Refined geometry combines stability with agility.
- 5. Generous tire clearance for 700x50c and/or 650bx2.0 tires.
- 6. Compatible with wired, wireless, geared, single speed, 1x, and 2x drivetrains.
- 7. Tested to ISO mountain bike standards for strength.
- 8. Versatile PF30 BB shell for geared and singlespeed options.
- 9. Lifetime warranty.

Sizes available: 47cm, 50cm, 53cm, 56cm, 59cm, 62cm



COMFORT, DURABILITY, AND CONFIDENCE

THE RLT 9 STEEL IS FOR THE PURIST, THE RIDER WHO'S AFTER THE CLASSIC AESTHETICS, RUGGED DURABILITY, AND COMFORTABLE RIDE OF SMOOTH, SUPPLE REYNOLDS 853 STEEL. MADE FOR GRAVEL ROADS, THIS BIKE CRAVES LONG ADVENTURES. SIMPLE EXTERNAL CABLE ROUTING, GENEROUS TIRE CLEARANCE, NEARLY ENDLESS CARGO CAPACITY, AND THE RDO CARBON FIBER FORK BRING ANY ADVENTURE INTO THE REALM OF POSSIBILITY. NO MATTER IF YOU HAVE A CROSS-CONTINENT EXCURSION OR A COUNTY LINE COMMUTE, THE RLT 9 STEEL LOVES TO BE LOADED UP AND ROLLED OUT.

IN PRACTICAL TERMS, REYNOLDS 853 STEEL IS A NEARLY PERFECT MATERIAL FOR CREATING BIKE FRAMES. THE FRAME TUBE JUNCTIONS STRENGTHEN AFTER TIG WELDING, WHICH ALLOWS THE USE OF THINNER, LIGHTER FRAME TUBES WITHOUT ANY SACRIFICE IN DURABILITY OR STRENGTH. ADDITIONALLY, STEEL FRAMED BICYCLES HAVE A WELL-EARNED REPUTATION FOR RUGGED, DEPENDABLE RELIABILITY. STEEL HAS A WAY OF BRUSHING OFF THE INEVITABLE SCRATCHES, DINGS, AND ROUGH TREATMENT THAT ACCOMPANIES THE BEST ADVENTURES.

PAIRED UP FRONT WITH OUR SIGNATURE RDO CARBON FIBER FORK, THE RLT 9 STEEL MAKES AN APPEALING PACKAGE. STIFF FOR PRECISE TRACKING IN CORNERS, BUT COMPLIANT IN THE FACE OF ROAD VIBRATIONS, THE RDO FORK OFFERS MULTIPLE MOUNTING OPTIONS FOR CARGO, BOTTLES, LIGHTS, AND FENDERS. IT'S EVEN GOT INTERNAL WIRE ROUTING FOR A FRONT HUB DYNAMO, SHOULD YOUR ADVENTURES EXTEND BEYOND DAYLIGHT HOURS.





THE 9 THINGS YOU NEED TO KNOW:

1. Reynolds 853 Steel frame with simple, easy to service external cables.

2. RDO carbon fiber fork with internal brake hose and front hub dynamo routing.

3. 26 integrated, fixed mounting points for bottles, bags, lights, fenders and racks.

4. Refined geometry combines stability with agility.

5. Generous tire clearance for 700x50c and/or 650bx2.0 tires.

6. Compatible with wired, wireless, geared, singlespeed, 1x, and 2x drivetrains.

- 7. Tested to ISO mountain bike standards for strength.
- 8. Versatile PF30 BB shell for geared and singlespeed options.
- 9. Lifetime warranty.

Sizes available: 47cm, 50cm, 53cm, 56cm, 59cm, 62cm



AFFORDABLE, ACCESSIBLE, ALUMINUM

RIDE BEYOND THE CITY LIMITS WITHOUT GOING BEYOND YOUR BUDGET. MADE FOR OVERLANDERS, EXPLORERS, AND DREAMERS, THE RLT 9 IS A FULLY FEATURED GRAVEL BIKE TO GET YOU THERE AND BACK WITH PLENTY OF CHANGE TO SPARE. ALL THE FRAME FEATURES AND VERSATILITY OF OUR VAUNTED RLT GRAVEL BIKE FAMILY ARE FULLY EXPRESSED IN THIS APPEALING ALUMINUM GRAVEL BIKE.

THE RLT 9 MAXIMIZES YOUR FREEDOM AND ACCESS TO THE ROAD LESS TRAVELED. WITH AFFORDABLE, HIGH PERFORMING MATERIALS, ELEGANT ENGINEERING, AND FULL FEATURE SET, THERE'S NOTHING STOPPING YOU FROM ACHIEVING YOUR OFF-ROAD ASPIRATIONS. OUR 6061-T6 ALUMINUM RLT 9 IS WELDED WITH HYDROFORMED TUBING. THIS MATERIAL IS UNIVERSALLY PRAISED FOR ITS DURABILITY, VERSATILITY, AND VALUE. BEFORE WELDING, WE'RE CAREFUL TO SHAPE EVERY STRUCTURE AND FRAME TUBE TO ACHIEVE MAXIMUM COMFORT AND EFFICIENCY FOR THE RIDE.

ALL THE NINER RLT GRAVEL BIKES CAN FIT THE RIDER'S CHOICE OF 700X50C TIRES, OR 650B X 2.0 WHEELS AND TIRES. THE FRAMES, INCLUDING THE RLT 9 ALUMINUM, HAVE A VARIETY OF FIXED MOUNTING POINTS FOR OUR OWN CUSTOM FRAME BAGS, WATER BOTTLES, CARGO RACKS, FENDERS, AND MORE. THE PF30 BOTTOM BRACKET SHELLS ALLOW FITMENT OF ANY DRIVE TRAIN IMAGINABLE, INCLUDING SINGLESPEED. AND THE RDO CARBON FIBER FORK UP FRONT HELPS TO SAVE WEIGHT, INCREASE STEERING PRECISION, AND ADD RIDER COMFORT.





THE 9 THINGS YOU NEED TO KNOW:

- 1. Lightweight, sturdy hand-welded 6061-T6 aluminum frame.
- 2. RDO carbon fiber fork with internal brake hose and front hub dynamo routing.
- 3. 26 integrated, fixed mounting points for bottles, bags, lights, fenders and racks.
- 4. Refined geometry combines stability with agility.
- 5. Generous tire clearance for 700x50c and/or 650bx2.0 tires.
- 6. Compatible with wired, wireless, geared, singlespeed, 1x, and 2x drivetrains.
- 7. Tested to ISO mountain bike standards for strength.
- 8. Versatile PF30 BB shell for geared and singlespeed options.
- 9. Lifetime warranty.

Sizes available: 47cm, 50cm, 53cm, 56cm, 59cm, 62cm

:E BIKES



:WFO e9

NUT

PRAXIS

And a state of the state of the

19UIUO

RIDE THE LIGHTNING

PARK YOUR SHUTTLE TRUCK, DITCH THE LIFT: WITH THE NINER WFO E9, YOUR ACCESS TO THE ROWDIEST TERRAIN, STEEP BACKCOUNTRY LINES, AND LOCAL CHUNDER JUST GOT A LOT BETTER. AGGRESSIVE GEOMETRY, 180MM SUSPENSION TRAVEL, A COIL SPRING, AND BOSCH PERFORMANCE LINE CX DRIVE SYSTEM MAKE THE WFO E9 READY TO PUNCH YOUR TICKET TO THE TOP AND CAPABLY CARVE DOWN, NO MATTER HOW GNARLY THE TRAIL.

THE BEATING HEART OF OUR WFO E9 IS THE BOSCH PERFORMANCE LINE CX DRIVE SYSTEM. WIDELY RECOGNIZED AS THE SMOOTHEST, MOST POWERFUL, RELIABLE, AND DURABLE SYSTEM AVAILABLE, THE MOTOR PRODUCES TORQUE UP TO 85 NM. MATED TO A 625WH BATTERY, THIS SYSTEM SEAMLESSLY SUPPLEMENTS YOUR PEDALING EFFORTS. THE EXTERNALLY REMOVABLE BATTERY PERMITS EASY CHARGING AND MAINTENANCE.

OUR STURDY ALUMINUM FRAME AND SUSPENSION KINEMATICS ARE BUILT TO APPLY ALL YOUR EFFORTS TO THE TRAIL AHEAD. THE SUPPLE, ACTIVE HORST-LINK 4-BAR STYLE SUSPENSION IS ENHANCED BY A TRUNNION-MOUNT COIL SPRING TO MAINTAIN CLIMBING TRACTION UNDER POWER AND KEEP YOU GLUED TO THE GROUND GOING DOWN. BUILT "MULLET STYLE," WITH A LONG WHEELBASE, PLUS A 29" FRONT WHEEL AND A 27.5+" REAR WHEEL, THE WFO E9 MAINTAINS A POINT AND PLOW POSTURE WITHOUT BEING SO RANGY AS TO HANG UP IN TIGHT TURNS.





THE 9 THINGS YOU NEED TO KNOW:

- 1. 29er front wheel, 27.5+" rear wheel, 180mm suspension travel.
- 2. 4th generation Bosch Performance Line CX motor.
- 3. One-piece, cast and post-machined alloy motor mounts for strength and stiffness.
- 4. Integrated 625wh Power Tube batteries for extended range.
- 5. Built with Niner design, engineering, and DNA, for rider focused performance and handling.
- 6. Trunnion mount coil shock for supple suspension.
- 7. Externally accessible downtube battery for easy charging and transport.
- 8. Niner-tuned Horst link suspension system and optimized kinematics for eMTB riding.
- 9. Lifetime warranty on frame; Bosch warranty on drive system.

Sizes available: SM, MD, LG





RIDE THE LIGHTNING

POWERED BY A CLASS-LEADING BOSCH PERFORMANCE LINE CX MOTOR AND 625WH BATTERY, OUR 150MM-TRAVEL RIP E9 29ER CHECKS ALL THE BOXES. IT'S A QUICK, MID-TRAVEL TRAIL BIKE FOR PICKING OFF MID-WEEK MISSIONS AND DAY-LONG EXCURSIONS ALIKE. SUMMIT THE CLIMB SOONER, GO A LITTLE FARTHER, OR JUST GET OUT THERE AND PEDAL, DAMN IT!

WE START WITH A HAND WELDED 6061 ALUMINUM FRAME AND A ONE-PIECE MOTOR MOUNT THAT UNIFIES THE UPPER AND LOWER PIVOT LOCATIONS, PLUS THE SHOCK MOUNT, FOR EXCEPTIONAL STIFFNESS. FORGED SEAT- AND CHAINSTAY YOKES, ROCKER ARMS, AND HOLLOWED DROPOUTS, PLUS OUR SIGNATURE ENDURO MAX BLACK OXIDE PIVOT BEARINGS, COMPLETE THE STOUT RIP E9 CHASSIS. BUT ABOVE ALL, NINER RIDE QUALITY IS PARAMOUNT. ACCORDINGLY, THE RIP E9 SUSPENSION BEHAVIOR WAS CAREFULLY EVALUATED DURING DEVELOPMENT. OUR 4-BAR SYSTEM IS TUNED FOR MAXIMUM TRACTION UNDER LOAD, PERFECT FOR LIGHT, POWERED VEHICLE APPLICATIONS.

A BOSCH PERFORMANCE LINE CX MOTOR DELIVERS SMOOTH PEDAL ASSIST WITH NO SURPRISES. TORQUE-SENSITIVE, ZERO-LAG POWER DELIVERY IS PREDICTABLE IN ALL CONDITIONS. AND THE 625WH BATTERY MEANS YOU CAN GO FARTHER WITHOUT FEAR OF LOSING THE JUICE.



THE 9 THINGS YOU NEED TO KNOW:

- 1. 29-inch wheels, 150mm suspension travel.
- 2. 4th generation Bosch Performance Line CX motor.
- 3. One-piece, cast and post-machined alloy motor mounts for strength and stiffness.
- 4. Integrated 625wh Power Tube batteries for extended range.
- 5. Built with Niner design, engineering, and DNA, for rider focused performance and handling.
- 6. Trunnion mount coil shock for supple suspension.
- 7. Externally accessible downtube battery for easy charging and transport.
- 8. Niner-tuned Horst link suspension system and optimized kinematics for eMTB riding.
- 9. Lifetime warranty on frame; Bosch warranty on drive system.

Sizes available: SM, MD, LG



OVERLAND ADVENTURE VEHICLE

IN OUR ONGOING QUEST TO IMPROVE RIDERS' OPPORTUNITIES TO PEDAL BIKES ON THE DIRT, WE'RE HAPPY TO SHARE THE RLT E9 RDO. WE'RE CALLING IT OUR FIRST E-GRAVEL BIKE, BUT IT'S MORE LIKE A PEDAL-POWERED SUV. OR AN OVERLAND EXPEDITION VEHICLE. OR AN URBAN NINJA TRANSIT DEVICE. BOSCH POWERED, CARGO CAPABLE, FRONT SUSPENSION-READY, AND FLAT-BAR FRIENDLY, THERE'S ALMOST NO TRANSPORTATION TASK THIS CHAMELEON CAN'T HANDLE.

THE E9 VERSION OF OUR VAUNTED RLT GRAVEL BIKE SERIES GOES FAR AND IT GOES FAST. THE BOSCH PERFORMANCE LINE SPEED DRIVE SYSTEM PROPELS A RIDER TO 28MPH (25KPH IN EU) WITH A 500WH BATTERY FOR LONGER DISTANCES. BOSCH LEADS THE CATEGORY WITH RELIABLE MOTORS THAT DELIVER SMOOTH, LAG-FREE PEDAL ASSIST AND BACKED BY AN UNPARALLELED GLOBAL SERVICE NETWORK.

SUBTLE DESIGN FEATURES ADD INCREDIBLE VERSATILITY. POST-MOUNT DISC BRAKE FITMENT MAKES IT EASY TO CHANGE TO A FLAT HANDLEBAR WITH MOUNTAIN BIKE BRAKES. LIKEWISE OUR INTENTIONAL INCLUSION OF BOOST HUB AND CRANKSET SPACING ALLOWS THE RIDER INTERCHANGEABILITY WITH MOUNTAIN BIKE DRIVETRAIN PARTS.THE RLT E9 RDO CARBON FORK IS THE SAME LENGTH AS A SHORT-TRAVEL SUSPENSION FORK, SO FRONT SUSPENSION IS ALSO WITHIN REACH, SHOULD YOUR ASPIRATIONS INCLUDE EVEN ROUGHER TERRAIN.

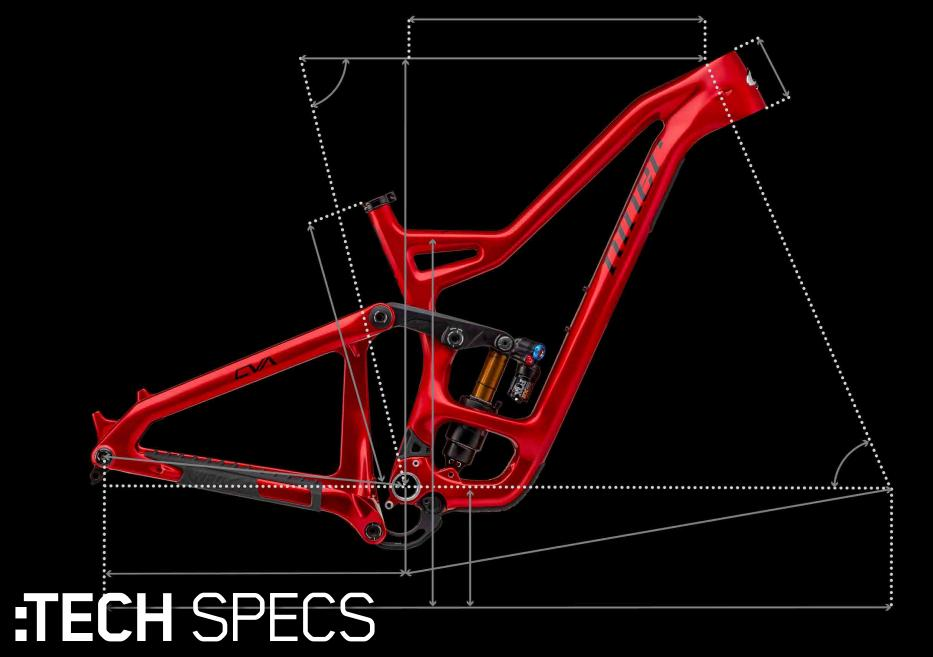




THE 9 THINGS YOU NEED TO KNOW:

- 1. Fourth generation Bosch Performance Line Speed motor.
- 2. Clearance for 700x50c tires.
- 3. Race Day Optimized carbon fiber frame and fork, tested to the rugged ISO mountain bike standard.
- 4. Integrated, externally removable 500wh Power Tube battery.
- 5. Boost hub and drivetrain spacing.
- 6. Post-mount brake fitment, with custom flat-mount adapters.
- 7. Fitment for Niner's custom, integrated front and rear cargo racks, plus multiple bottle and bag mounts.
- 8. Frame geometry is corrected and ready for a gravel bike suspension fork.
- 9. Lifetime warranty.

Sizes available: 50cm, 53cm, 56cm, 59cm



LIFETIME WARRANTY

NINER IS A COMPANY OF CYCLISTS. WE BELIEVE IN THE QUALITY OF THE BIKES AND COMPONENTS WE PRODUCE. WE RIDE, WE RACE, AND WE ENGINEER OUR PRODUCTS TO GIVE OUR RIDERS THE BEST EXPERIENCE POSSIBLE. THEREFORE, WE BACK UP OUR BIKES WITH THE BEST SERVICE AND SUPPORT POSSIBLE, INCLUDING A LIMITED LIFETIME WARRANTY FOR THE ORIGINAL OWNERS. WE HOPE YOU'RE RIDING DAILY. BUT THE NORMAL WEAR AND TEAR ASSOCIATED WITH USING OUR STUFF IS NOT COVERED UNDER WARRANTY. THIS WARRANTY APPLIES ONLY TO THE ORIGINAL OWNER WITH VALID PROOF OF PURCHASE AND IS NON-TRANSFERABLE. PLEASE READ THE FULL POLICY ON OUR WEBSITE.

- FRAME FITTINGS AND MOUNTS: 1 BOTTLE CAGE IN FRONT TRIANGLE
- MAXIMUM FRONT SUSPENSION: 180MM
- SHOCK SIZE: 205X65MM TRUNNION
- SUGGESTED SHOCK SAG: 30% (19.5MM)
- SEAT COLLAR SIZE: 34.9MM
- FRONT DERAILLEUR: N/A
- PIVOT BEARING SPECS: (8X) 26 X 17 X 5MM ENDURO BO MAX, (2X) 26 X 17 X 10MM ENDURO DOUBLE ROW, (2X) 22 X 10 X 6MM ENDURO BO MAX
- MAXIMUM CHAINRING SIZE: 36T
- ISCG COMPATIBILITY: ISCG 05
- MAXIMUM REAR ROTOR SIZE: 203MM
- MINIMUM REAR ROTOR SIZE: 180MM
- REAR WHEEL THROUGH AXLE SPEC: 12 X 182MM, M12 X P1.0, L15MM
- REAR SUSPENSION TRAVEL: 170MM
- FORK OFFSET: 44MM
- SHOCK MOUNTING HARDWARE: UPPER M10 X 54MM TRUNNION, LOWER M8 X 25MM
- SEATPOST SIZE: 30.9MM
- CABLE ROUTING: INTERNAL
- HEADSET SIZE: SHIS DESCRIPTION ZS44/28.6 | ZS56/40
- BOTTOM BRACKET TYPE: BSA THREADED
- BRAKE MOUNT TYPE: POST MOUNT
- REAR WHEEL SPACING: 12X148MM
- **MAX TIRE SIZE:** 29 X 2.6
- LIFETIME WARRANTY

:WFO 9 RDO

5-STAR LTD

DRIVETRAIN: X01 AXS FORK: FOX 38 FACTORY WHEELS: DT SWISS CARBON

5-STAR

DRIVETRAIN: X01 Fork: FOX 38 FACTORY Wheels: DT SWISS CARBON

★★★★ 4-STAR

DRIVETRAIN: XT FORK: FOX 38 FACTORY WHEELS: DT SWISS CARBON

★★★ 3-STAR LTD

DRIVETRAIN: GX EAGLE AXS FORK: FOX 38 FACTORY WHEELS: DT SWISS

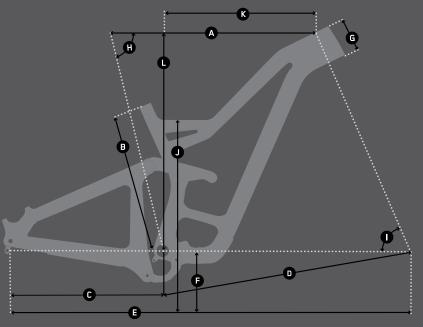
★★★ 3-STAR

DRIVETRAIN: GX EAGLE FORK: FOX 38 FACTORY WHEELS: DT SWISS

2-STAR

DRIVETRAIN: SX EAGLE FORK: FOX 38 PERFORMANCE WHEELS: NINER ALLOY

		with	ENGTH ENGTH	TUBELEN	ath Ch	ANSTA ANTERNER	ELBASE ELBASE	ROR	ADTUBE LEW	JTUBE ANGI	TUBE ANGL	NDOVER HE	acht star
(MM)		رهم	(છે).	S.	Q,	È	હેર્ષ	હો	CH) N.	U) SV	৩ঁ	H,	્રે
FLIP СНІР НІGH MODE (MM)	FORK TRAVEL (MM)*	180	180	180	180	180	180	180	180	180	180	180	180
нісн	SM	573	390	435	770	1203	19.0	90	64.7°	77.7°	732	437	621
СНІР	MD	595	419	435	793	1225	19.0	95	64.7°	77.7°	734	457	626
	LG	625	426	435	825	1257	19.0	100	64.7°	77.7°	755	487	630
(MM)													
FLIP CHIP LOW MODE (MM)	FORK TRAVEL (MM)*	180	180	180	180	180	180	180	180	180	180	180	180
Low	SM	575	390	438	771	1205	28.0	90	64.0°	77.0°	725	430	626
СНІР	MD	597	419	438	794	1227	28.0	95	64.0°	77.0°	727	450	631
FLIP	LG	627	426	438	826	1259	28.0	100	64.0°	77.0°	748	480	635



- FRAME FITTINGS AND MOUNTS: 1 BOTTLE CAGE IN FRONT TRIANGLE
- MAXIMUM FRONT SUSPENSION: 160MM
- SHOCK SIZE: 210X55MM
- SUGGESTED SHOCK SAG: 30% (16.5MM)
- SEAT COLLAR SIZE: 34.9MM
- FRONT DERAILLEUR: N/A
- PIVOT BEARING SPECS: (8X) 26 X 17 X 5MM ENDURO BO MAX, (2X) 26 X 17 X 10MM ENDURO DOUBLE ROW
- MAXIMUM CHAINRING SIZE: 34T
- ISCG COMPATIBILITY: ISCG 05
- MAXIMUM REAR ROTOR SIZE: 180MM
- MINIMUM REAR ROTOR SIZE: 160MM
- REAR WHEEL THROUGH AXLE SPEC: M12 X 1.75P X 182L
- REAR SUSPENSION TRAVEL: 140MM
- FORK OFFSET: 44MM
- SHOCK MOUNTING HARDWARE: UPPER M8 X 30MM, LOWER M8 X 25MM
- SEATPOST SIZE: 30.9MM
- CABLE ROUTING: INTERNAL
- HEADSET SIZE: SHIS DESCRIPTION ZS44/28.6 | ZS56/40
- BOTTOM BRACKET TYPE: BSA THREADED
- BRAKE MOUNT TYPE: POST MOUNT
- REAR WHEEL SPACING: 12X148MM
- MAX TIRE SIZE: 29 X 2.6
- LIFETIME WARRANTY

:RIP 9 **RDO** 29

5-STAR LTD

DRIVETRAIN: X01 AXS FORK: FOX 36 FACTORY WHEELS: DT SWISS CARBON

5-STAR

DRIVETRAIN: X01 Fork: FOX 36 FACTORY Wheels: DT SWISS CARBON

★★★★ 4-STAR

DRIVETRAIN: XT FORK: FOX 36 FACTORY WHEELS: DT SWISS CARBON

★★★ 3-STAR LTD

DRIVETRAIN: GX EAGLE AXS FORK: FOX 36 FACTORY WHEELS: DT SWISS

*** 3-STAR

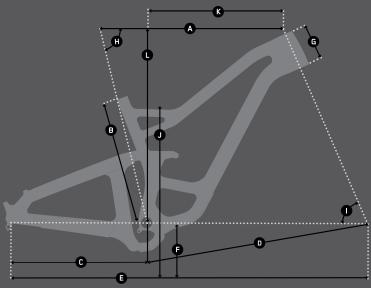
DRIVETRAIN: GX EAGLE FORK: FOX 36 FACTORY WHEELS: DT SWISS

2-STAR

DRIVETRAIN: SX EAGLE FORK: FOX 36 PERFORMANCE WHEELS: NINER ALLOY

				, th	STH CH	AINSTER		ROP HEATURE INFO IN STANDOVER HEAT					
		(B)T)	ENETH SEA	TUBELOR	TH CHARCH	NT CENTER NT CENTER (E) WHY	ELBASE HA	JROP JE	ADTUBET	JTUBE CA	TUBEATA	NDOVER	ACH STACK
		(P)	છે	\$ <u></u>	Q,	હે	હે	હોં	CH) M.	U) St	৩ঁ	H.	(J) ³
FLIP СНІР НІGH MODE (MM)	FORK TRAVEL (MM)*	150	150	150	150	150	150	150	150	150	150	150	150
ПОМ	SM	573	376	434	726	1160	32.0	90	66.0°	75.8°	682	420	610
нібн	MD	596	406	434	748	1181	32.0	95	66.0°	75.8°	712	440	615
CHIP	LG	622	446	434	775	1208	32.0	100	66.0°	75.8°	744	465	619
:LIP (XL	650	496	434	806	1240	32.0	115	66.0°	75.8°	769	490	633
FLIP CHIP LOW MODE (MM)	FORK TRAVEL (MM)*	150	150	150	150	150	150	150	150	150	150	150	150
MOD	SM	574	376	434	726	1160	39.0	90	65.0°	75.2°	675	413	614
LOW	MD	598	406	434	748	1182	39.0	95	65.0°	75.2°	705	433	619
CHIP	LG	624	446	434	776	1209	39.0	100	65.0°	75.2°	734	458	623
FLIP	XL	653	496	434	807	1241	39.0	115	65.0°	75.2°	763	483	637

1AX



- FRAME FITTINGS AND MOUNTS: 1 BOTTLE CAGE IN FRONT TRIANGLE
- MAXIMUM FRONT SUSPENSION: 160MM
- SHOCK SIZE: 210X55MM
- SUGGESTED SHOCK SAG: 30% (16.5MM)
- SEAT COLLAR SIZE: 34.9MM
- FRONT DERAILLEUR: N/A
- PIVOT BEARING SPECS: (8X) 26 X 17 X 5MM ENDURO BO MAX, (2X) 26 X 17 X 10MM ENDURO DOUBLE ROW
- MAXIMUM CHAINRING SIZE: 34T
- ISCG COMPATIBILITY: ISCG 05
- MAXIMUM REAR ROTOR SIZE: 180MM
- MINIMUM REAR ROTOR SIZE: 160MM
- REAR WHEEL THROUGH AXLE SPEC: M12 X 1.75P X 182L
- REAR SUSPENSION TRAVEL: 140MM
- FORK OFFSET: 44MM
- SHOCK MOUNTING HARDWARE: UPPER M8 X 30MM, LOWER M8 X 25MM
- SEATPOST SIZE: 30.9MM
- CABLE ROUTING: INTERNAL
- HEADSET SIZE: SHIS DESCRIPTION ZS44/28.6 | ZS56/40
- BOTTOM BRACKET TYPE: BSA THREADED
- BRAKE MOUNT TYPE: POST MOUNT
- REAR WHEEL SPACING: 12X148MM
- MAX TIRE SIZE: 29 X 2.6
- LIFETIME WARRANTY

:RIP 9 **RDO** 27.5

5-STAR

DRIVETRAIN: X01 Fork: FOX 36 FACTORY WHEELS: DT SWISS CARBON

★★★★ 4-STAR

DRIVETRAIN: XT Fork: FOX 36 FACTORY WHEELS: DT SWISS CARBON **3-STAR** DRIVETRAIN: GX EAGLE FORK: FOX 36 FACTORY WHEELS: DT SWISS

(ММ) ЭООН (ММ)

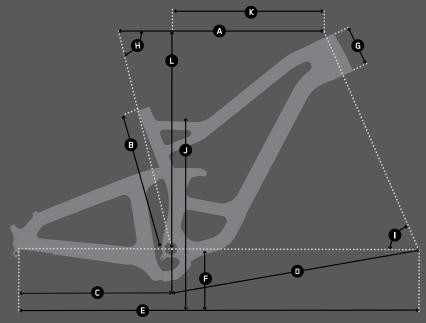
CHIP LOW

FLIP

2-STAR DRIVETRAIN: SX EAGLE FORK: FOX 36 PERFORMANCE WHEELS: NINER ALLOY

		ant th	IBELEN	ST. LALCH	All ENTER	.9	OP HEATING THEATING AND THEATIN						
	(B)TT	ENGTH SEA	TU HOP	TONTAL CH	H CENTER NH	ELBASI	RO. HE	ADTU HEA	JTU SEA	TUL	ADON PE	ACH STACK	
									<u>v</u>				
FORK TRAVEL (MM)*	150	150	150	150	150	150	150	150	150	150	150	150	
SM	574	376	429	720	1149	13.0	110	66.0°	75.5°	677	420	593	
MD	596	406	429	744	1173	13.0	120	66.0°	75.5°	706	440	603	
LG	625	446	429	774	1204	13.0	135	66.0°	75.5°	732	465	616	
FORK TRAVEL (MM)*	150	150	150	150	150	150	150	150	150	150	150	150	
SM	576	376	429	720	1150	20.0	110	66.0°	74.7°	671	413	597	
MD	598	406	429	744	1175	20.0	120	66.0°	74.7°	700	433	607	
LG	627	446	429	774	1204	20.0	135	66.0°	74.7°	725	458	621	

AV.



- FRAME FITTINGS AND MOUNTS: 1 BOTTLE CAGE IN FRONT TRIANGLE
- MAXIMUM FRONT SUSPENSION: 130MM
- SHOCK SIZE: 165X45MM TRUNNION
- SUGGESTED SHOCK SAG: 30% (13.5MM)
- SEAT COLLAR SIZE: 34.9MM
- FRONT DERAILLEUR: N/A
- PIVOT BEARING SPECS: (8X) 26 X 17 X 5MM ENDURO BO MAX, (2X) 26 X 17 X 10MM ENDURO DOUBLE ROW, (2X) 22 X 10 X 6MM ENDURO BO MAX

HIGH MODE (MM)

CHIP

E P

(MM)

MODE

CHIP LOW

FLIP

 $\star\star\star\star$

4-STAR

DRIVETRAIN: XT

FORK: FOX 34 FACTORY

WHEELS: DT SWISS CARBON

- MAXIMUM CHAINRING SIZE: 36T
- ISCG COMPATIBILITY: ISCG 05
- MAXIMUM REAR ROTOR SIZE: 180MM
- MINIMUM REAR ROTOR SIZE: 160MM
- REAR WHEEL THROUGH AXLE SPEC: 12 X 182MM, M12 X P1.0, L15MM
- REAR SUSPENSION TRAVEL: 120MM
- FORK OFFSET: 44MM
- SHOCK MOUNTING HARDWARE: UPPER M10 X 54 TRUNNION, LOWER M8 X 25MM
- SEATPOST SIZE: 30.9MM
- CABLE ROUTING: INTERNAL
- HEADSET SIZE: SHIS DESCRIPTION ZS44/28.6 | ZS56/40
- BOTTOM BRACKET TYPE: BSA THREADED
- BRAKE MOUNT TYPE: POST MOUNT
- REAR WHEEL SPACING: 12X148MM
- MAX TIRE SIZE: 29 X 2.6
- LIFETIME WARRANTY

:JET 9 RDO

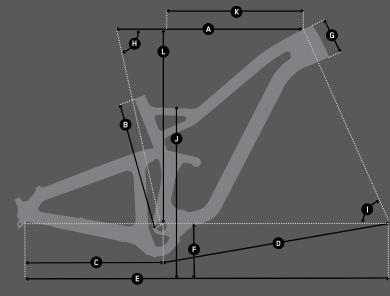
5-STAR LTD

DRIVETRAIN: XO1 AXS FORK: FOX 34 FACTORY WHEELS: DT SWISS CARBON

5-STAR DRIVETRAIN: X01 FORK: FOX 34 FACTO

DRIVETRAIN: X01 Fork: FOX 34 FACTORY WHEELS: DT SWISS CARBON

C HORTOWTA CHANSTAY LIN STANDUR HEIGHT (B) SEATURE ENGTH IS HEATIBE ENSTH (H) HEADTURE ANGLE () SEATURE MELE ID FRONT CENTER (E) WHELEASE (A) TI ENGTH (F) BB DROP WSTACK FORK TRAVEL 130 130 130 130 130 130 130 130 130 130 130 130 (MM)* SM 574 376 430 726 1148 33.0 95 66.5° 76.0° 688 425 599 MD 430 66.5° 76.0° 450 613 603 406 748 1179 33.0 110 698 LG 66.5° 727 626 631 446 430 775 1210 33.0 125 76.0° 475 XL 33.0 640 660 496 430 806 1241 140 66.5° 76.0° 778 500 FORK TRAVEL 130 130 130 130 130 130 130 130 130 130 130 130 (MM)* SM 577 376 432 726 1149 41.0 95 66.0° 75.5° 681 419 603 MD 406 432 748 1180 41.0 110 66.0° 75.5° 705 444 617 605 LG 66.0° 631 634 446 432 776 1211 41.0 125 75.5° 734 469 XL 645 662 496 432 807 1242 41.0 140 66.0° 75.5° 771 494



★★★ 3-STAR LTD

DRIVETRAIN: GX EAGLE AXS FORK: FOX 34 FACTORY WHEELS: DT SWISS

★★★ 3-STAR

DRIVETRAIN: GX EAGLE FORK: FOX 34 FACTORY WHEELS: DT SWISS

<mark>★★</mark> 2-STAR

DRIVETRAIN: SX EAGLE FORK: FOX 34 PERFORMANCE WHEELS: NINER ALLOY

- ALL SIZES HAVE ONE BOTTLE MOUNT INSIDE FRONT TRIANGLE, M. L AND XL HAVE AN ADDITIONAL BOTTLE MOUNT UNDER DOWN TUBE
- MAXIMUM FRONT SUSPENSION: 120MM
- SHOCK SIZE: 165X38MM
- SUGGESTED SHOCK SAG: 30% (9.5MM)
- SEAT COLLAR SIZE: 34.9
- FRONT DERAILLEUR: S3/ LOW DIRECT MOUNT
- **PIVOT BEARING SPECS:** SEALED CARTRIDGE ENDURO MAX BLACK OXIDE BEARINGS - (8X) 26X17X5
- MAXIMUM CHAINRING SIZE: 38T
- MAXIMUM REAR ROTOR SIZE: 180MM
- MINIMUM REAR ROTOR SIZE: 160MM
- REAR WHEEL THROUGH AXLE SPEC: M12 X 1.75P X 182L
- REAR SUSPENSION TRAVEL: 90MM
- FORK OFFSET: 44MM
- SHOCK MOUNTING HARDWARE: M8 X 22MM
- SEATPOST SIZE: 30.9MM
- CABLE ROUTING: INTERNAL, FULL SLEEVE GUIDES: DI2 COMPATIBLE
- HEADSET SIZE: SHIS DESCRIPTION IS42/28.61 IS52/40
- BOTTOM BRACKET TYPE: 73MM PF30 BB SHELL (ADAPTERS REQUIRED FOR BSA TYPE BBS)

DRIVETRAIN: X01

FORK: FOX FACTORY

WHEELS: DT SWISS CARBON

5-STAR

- BRAKE MOUNT TYPE: POST MOUNT
- REAR WHEEL SPACING: 12X148MM
- MAX TIRE SIZE: 29 X 2.4
- LIFETIME WARRANTY

:RKT 9 RDO

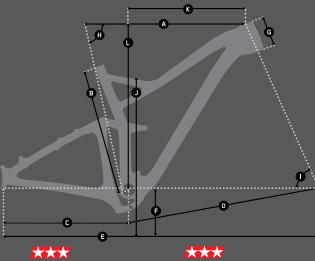
5-STAR LTD

DRIVETRAIN: X01 AXS

FORK: FOX FACTORY

WHEELS: DT SWISS CARBON

C. CHANSAY ENGTHACUAL (B) SEATURE ENGTH UN STANDUR HEART Co HEADTRE LEAGTH CH HEATIBE MELE IN SEATURE MELE (A) TLENGTH (E) WHELBASE (+) 88 0808 11) STACK FORK TRAVEL 120 120 120 120 120 120 120 120 120 120 120 120 (MM)* XS 559 381 439 642 1080 28.0 95 69.5° 73.5° 703 383 590 SM 574 406 439 652 1090 28.0 100 70.0° 73.5° 710 396 597 MD 28.0 110 70.0° 73.5° 607 IETRIC (MM) 594 457 439 672 1111 739 413 LG 439 693 1132 28.0 120 70.0° 73.5° 773 431 617 614 509 XL 28.0 626 634 559 439 713 1152 130 70.0° 73.5° 812 448 FORK TRAVEL 100 100 100 100 100 100 100 100 100 100 100 100 (MM)* XS 555 381 439 636 1074 35.0 95 70.5° 74.5° 696 393 584 SM 570 406 439 646 1084 35.0 100 71.0° 74.5° 702 406 591 **METRIC (MM)** MD 35.0 74.5° 424 600 590 457 439 667 1103 110 71.0° 728 LG 439 687 35.0 120 71.0° 74.5° 441 609 610 509 1125 763 XL 35.0 619 634 559 439 708 1146 130 71.0° 74.5° 802 458



3-STAR

DRIVETRAIN: GX EAGLE FORK: FOX FACTORY WHEELS: DT SWISS

$\star\star$ 2-STAR

DRIVETRAIN: SX EAGLE FORK: FOX PERFORMANCE WHEELS: NINER ALLOY

SUIU

$\star\star\star\star$ 4-STAR

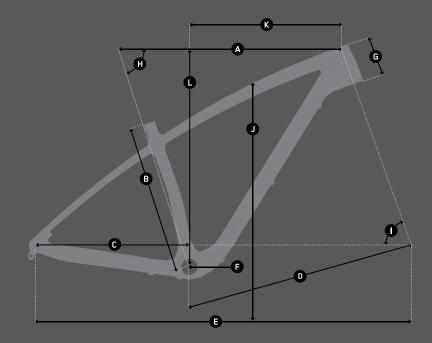
DRIVETRAIN: XT FORK: FOX FACTORY WHEELS: DT SWISS CARBON

3-STAR LTD DRIVETRAIN: GX EAGLE AXS FORK: FOX FACTORY WHEELS: DT SWISS

- ALL SIZES HAVE TWO BOTTLE MOUNTS INSIDE FRONT TRIANGLE; TITANIUM FRAME GUARDS
- MAXIMUM FRONT SUSPENSION: 120MM
- SEAT COLLAR SIZE: 31.8MM
- FRONT DERAILLEUR: 34.9 SIDE SWING
- MAXIMUM CHAINRING SIZE: 36T
- MAXIMUM REAR ROTOR SIZE: 180MM
- MINIMUM REAR ROTOR SIZE: 160MM
- REAR WHEEL THROUGH AXLE SPEC: M12 X 1.75P X 182L
- FORK OFFSET: 44MM
- SEATPOST SIZE: 27.2MM
- CABLE ROUTING: INTERNAL, FULL SLEEVE **GUIDES; DI2 COMPATIBLE**
- HEADSET SIZE: SHIS DESCRIPTION IS42/28.6 | IS52/40
- BOTTOM BRACKET TYPE: 73MM PF30 BB SHELL (ADAPTERS REQUIRED FOR BSA TYPE BBS)
- BRAKE MOUNT TYPE: POST MOUNT
- REAR WHEEL SPACING: 12X148MM
- MAX TIRE SIZE: 29 X 2.4
- LIFETIME WARRANTY

:AIR 9 RDO

		BIT	ENGTH (B) SF	ATUBEL	Merth Let	NT CENTER INT CENTER	k Etterst (t) BB	JROS IN	NOTUBELER UN HEAT	TUBE AND	F ANGLANG	NNOVER H	light stad
	FORK TRAVEL (MM)*	100	100	100	100	100	100	100	100	100	100	100	100
	XS	575	356	435	646	1074	58	95	70.0°	73.0°	688	393	602
	SM	590	394	435	661	1090	58	100	70.0°	73.0°	724	406	607
(MM	MD	610	419	435	682	1110	58	110	70.0°	73.0°	744	424	617
METRIC (MM)	LG	630	483	435	702	1131	58	120	70.0°	73.0°	796	441	626
MET	XL	650	533	435	722	1151	58	130	70.0°	73.0°	837	458	635





FORK: FOX 32 FACTORY

 $\star\star\star\star\star$ **5-STAR** DRIVETRAIN: X01 AXS

DRIVETRAIN: X01 FORK: FOX 32 FACTORY

4-STAR DRIVETRAIN: XT FORK: FOX 32 FACTORY

 $\star\star\star\star$

 $\star\star\star$

3-STAR LTD

DRIVETRAIN: GX EAGLE AXS DRIVETRAIN: GX EAGLE FORK: FOX 32 FACTORY FORK: FOX 32 FACTORY WHEELS: DT SWISS

 $\star\star\star$

3-STAR

 $\star\star\star$ **3-STAR** DRIVETRAIN: SINGLE SPEED

$\star\star$ 2-STAR

FORK: FOX 32 FACTORY WHEELS: NINER ALLOY

DRIVETRAIN: SX EAGLE FORK: FOX 32 PERFORMANCE WHEELS: NINER ALLOY

WHEELS: DT SWISS CARBON WHEELS: DT SWISS CARBON WHEELS: DT SWISS CARBON WHEELS: DT SWISS

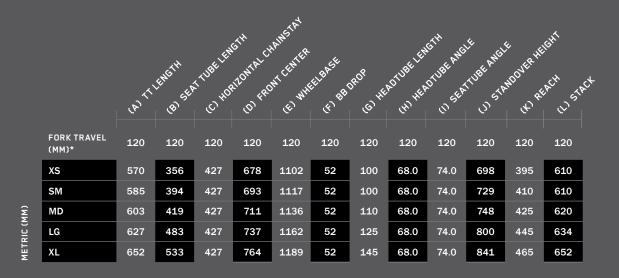
- ALL SIZES HAVE TWO BOTTLE MOUNTS INSIDE FRONT TRIANGLE; TITANIUM FRAME GUARDS
- MAXIMUM FRONT SUSPENSION: 120MM
- SEAT COLLAR SIZE: 34.9
- FRONT DERAILLEUR: 34.9 SIDE SWING, FRONT PULL
- MAXIMUM CHAINRING SIZE: 34T
- MAXIMUM REAR ROTOR SIZE: 180MM
- MINIMUM REAR ROTOR SIZE: 160MM
- REAR WHEEL THROUGH AXLE SPEC: M12 X 1.75P X 182L
- FORK OFFSET: 44MM
- SEATPOST SIZE: 30.9MM
- CABLE ROUTING: EXTERNAL
- HEADSET SIZE: SHIS DESCRIPTION IS42/28.61 IS52/40
- BOTTOM BRACKET TYPE: 73MM PF30 BB SHELL (ADAPTERS REQUIRED FOR BSA TYPE BBS)
- BRAKE MOUNT TYPE: POST MOUNT
- REAR WHEEL SPACING: 12X148MM
- MAX TIRE SIZE: 29 X 2.4
- LIFETIME WARRANTY

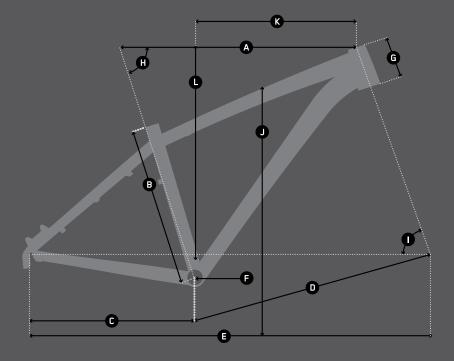
:AIR 9

3-STAR

DRIVETRAIN: SINGLE SPEED FORK: MARZOCCHI BOMBER WHEELS: NINER ALLOY

2-STAR DRIVETRAIN: SX EAGLE FORK: MARZOCCHI BOMBER WHEELS: NINER ALLOY





- 2 INNER TRIANGLE BOTTLE MOUNTS, 1 MOUNT UNDER DOWN TUBE, 1 ON TOP TUBE, RACK AND FENDER MOUNTS
- MAXIMUM FRONT SUSPENSION: 120MM
- SEAT COLLAR SIZE: 34.9MM
- FRONT DERAILLEUR: 34.9 SIDE SWING
- MAXIMUM CHAINRING SIZE: 36T
- MAXIMUM REAR ROTOR SIZE: 180MM
- MINIMUM REAR ROTOR SIZE: 160MM
- REAR WHEEL THROUGH AXLE SPEC: M12 X 1.75P X 182L
- FORK OFFSET: 44MM
- SEATPOST SIZE: 30.9MM
- CABLE ROUTING: EXTERNAL
- HEADSET SIZE: SHIS DESCRIPTION ZS44/28.6 | ZS56/40
- **BOTTOM BRACKET TYPE:** 73MM PF30 BB SHELL (ADAPTERS REQUIRED FOR BSA TYPE BBS)
- BRAKE MOUNT TYPE: POST MOUNT
- REAR WHEEL SPACING: 12X148MM
- MAX TIRE SIZE: 29 X 2.4
- LIFETIME WARRANTY

:SIR 9

5-STAR

DRIVETRAIN: X01 FORK: FOX 34 FACTORY WHEELS: DT SWISS CARBON

**** 4-STAR

4-5 TAR drivetrain: XT fork: FOX 34 FACTORY wheels: DT SWISS CARBON

★★★ 3-STAR LTD

DRIVETRAIN: GX EAGLE AXS FORK: FOX 34 FACTORY WHEELS: DT SWISS

3-STAR

DRIVETRAIN: GX EAGLE FORK: FOX 34 FACTORY WHEELS: DT SWISS

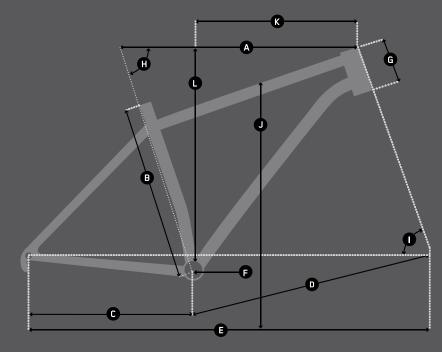
3-STAR

DRIVETRAIN: SINGLE SPEED Fork: MARZOCCHI BOMBER WHEELS: NINER ALLOY

2-STAR

DRIVETRAIN: SX EAGLE FORK: FOX 34 PERFORMANCE WHEELS: NINER ALLOY

		(P)(T)	ENGTH BASE	I TUBE LEW	eth character and character an	AND CENTER NH	ELIBASH (F) BB	BOR IN	ADTUBELED UN HER	Intue And	TUBE AND	HOVERHE	lent stact
	FORK TRAVEL (MM)*	120	120	120	120	120	120	120	120	120	120	120	120
	SM	595	396	427	693	1118	52.0	100	68.0°	74.0°	721	410	611
Ŵ	MD	603	421	427	711	1136	52.0	110	68.0°	74.0°	739	425	620
	LG	627	485	427	737	1162	52.0	125	68.0°	74.0°	791	445	634
METRIC (MM)	XL	652	533	427	764	1189	52.0	145	68.0°	74.0°	830	465	652



- 2 INNER TRIANGLE BOTTLE MOUNTS, RACK AND FENDER MOUNTS, FRAME MOUNTS FOR CUSTOM BAGS
- MAXIMUM FRONT SUSPENSION: 50MM
- SHOCK SIZE: 160X20MM
- SUGGESTED SHOCK SAG: 15-25% (3-5MM)
- SEAT COLLAR SIZE: 31.8
- FRONT DERAILLEUR: BRAZE ON (REMOVABLE MOUNT)
- **PIVOT BEARING SPECS:** SEALED CARTRIDGE ENDURO MAX BLACK OXIDE BEARINGS - (8X) 26X17X5
- CHAINRING COMPATIBILITY: COMPATIBLE WITH STANDARD 1X AND 2X SYSTEMS
- MAXIMUM REAR ROTOR SIZE: 160MM
- REAR WHEEL THROUGH AXLE SPEC: M12 X 1.75P X 174L
- REAR SUSPENSION TRAVEL: 50MM
- SHOCK MOUNTING HARDWARE: M8 X 22MM
- SEATPOST SIZE: 27.2MM
- CABLE ROUTING: INTERNAL, FULL SLEEVE GUIDES; DI2 COMPATIBLE
- HEADSET SIZE: SHIS DESCRIPTION IS42/28.6 | IS52/40
- **BOTTOM BRACKET TYPE:** 68MM PF30 BB SHELL (ADAPTORS REQUIRED FOR BSA TYPE BBS)
- BRAKE MOUNT TYPE: FLAT MOUNT
- REAR WHEEL SPACING: 12X142MM
- MAX TIRE SIZE: 700X50C REAR, CHECK FORK MANUFACTURER FOR MAX FRONT TIRE SIZE
- LIFETIME WARRANTY

:MCR 9 RDO

5-STAR LTD

DRIVETRAIN: FORCE XPLR AXS Fork: FOX AX WHEELS: STAN'S CARBON

5-STAR DRIVETRAIN: GRX 800 FORK: FOX AX

FORK: FOX AX WHEELS: STAN'S CARBON ****

4-STAR

FORK: FOX AX

DRIVETRAIN: GRX 400

WHEELS: DT SWISS

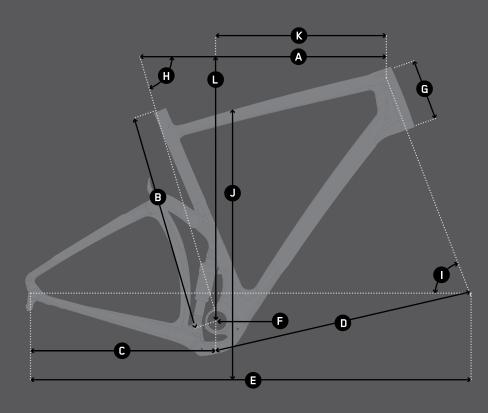
 $\star\star\star$

FORK: FOX AX

3-STAR LTD

WHEELS: DT SWISS

C HORTOWTA CHAINSTAY UN STANDOVER HEIGHT (8) SEA TUBE ENGTH (6) HEADINE ENGTH (H) HEADTORE ANGLE U SEATURE MELE IN FRONT CHIEF LE WHELBASE (A) TLENGTH (F) 88 DROP 11) STACK 53cm 545 440 609 1041 62.0 133 71.0° 73.8° 764 575 490 382 **METRIC (MM)** 56cm 623 62.0 153 71.5° 73.5° 597 571 520 440 1055 789 394 59cm 62.0 173 595 550 440 639 1072 72.0° 73.3° 816 409 618



 $\star\star\star$

DRIVETRAIN: RIVAL 1 XPLR AXS DRIVETRAIN: RIVAL 1

3-STAR

FORK: FOX AX

WHEELS: DT SWISS

2-STAR DRIVETRAIN: APEX 1 FORK: FOX AX WHEELS: NINER ALLOY

- 2 INNER TRIANGLE BOTTLE MOUNTS, RACK AND FENDER MOUNTS, ACCESSORY MOUNTS **ON FORK**
- SEAT COLLAR SIZE: 31.8
- FRONT DERAILLEUR: 34.9 CLAMP ON
- MAXIMUM CHAINRING SIZE: 1X-48T; 2X-50/34T
- MAXIMUM REAR ROTOR SIZE: 160MM
- REAR WHEEL THROUGH AXLE SPEC: M12 X 1.75P X 174L
- FORK RAKE: 45MM
- SEATPOST SIZE: 27.2MM
- CABLE ROUTING: INTERNAL, FULL SLEEVE GUIDES; DI2 COMPATIBLE
- HEADSET SIZE: SHIS DESCRIPTION IS42/28.61 IS52/40
- BOTTOM BRACKET TYPE: 68MM PF30 BB SHELL (ADAPTORS REQUIRED FOR BSA TYPE BBS)
- BRAKE MOUNT TYPE: FLAT MOUNT
- REAR WHEEL SPACING: 12X142MM
- MAX TIRE SIZE: 700X50C; 650B X 2.0
- LIFETIME WARRANTY

RLT 9 RDO

$\star\star\star\star\star\star$ **5-STAR LTD**

DRIVETRAIN: FORCE XPLR AXS DRIVETRAIN: GRX 800 FORK: NINER CARBON WHEELS: STAN'S CARBON

***** 5-STAR

FORK: NINER CARBON WHEELS: STAN'S CARBON

$\star\star\star\star$ **4-STAR**

1ETRIC (MM)

DRIVETRAIN: GRX 400 FORK: NINER CARBON WHEELS: DT SWISS

$\star\star\star$ **3-STAR LTD**

DRIVETRAIN: RIVAL 1 XPLR AXS DRIVETRAIN: RIVAL 1 FORK: NINER CARBON WHEELS: DT SWISS

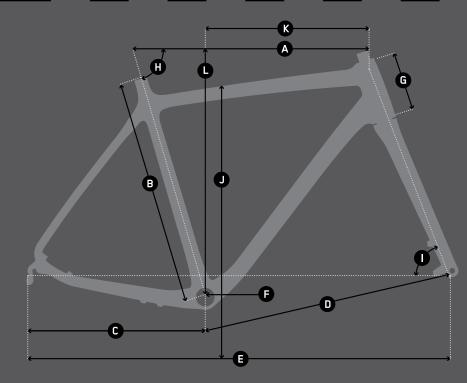
3-STAR FORK: NINER CARBON WHEELS: DT SWISS

 $\star\star\star$

$\star\star$ 2-STAR

DRIVETRAIN: APEX 1 FORK: NINER CARBON WHEELS: NINER ALLOY

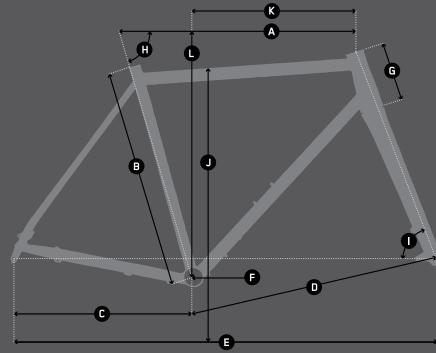
	A TIENETH CHARTON A CHANGER EN EN EN EN EN EN EN THE ENER HE EN												
	CP Th	(H) SEA	C HOT	. O the	(E) MH	(4) (4)	(6) HE	(H) HE	U) SEA	U) STA	ADO' RE	ACH STACK	
47cm	510	430	435	581	1000	75.0	105	70.0°	74.5°	693	362	535	
50cm	525	460	435	589	1007	75.0	125	70.5°	74.0°	731	366	556	
53cm	545	490	435	600	1017	75.0	145	71 .0°	73.5°	754	374	577	
56cm	565	520	435	611	1030	70.0	165	71.5°	73.0°	780	384	592	
59cm	585	550	435	626	1045	70.0	185	72.0°	73.0°	804	398	613	
62cm	604	580	435	634	1054	70.0	205	72.5°	72.5°	827	405	634	



- 2 INNER TRIANGLE BOTTLE MOUNTS, 1 MOUNT UNDER DOWN TUBE, 1 ON TOP TUBE, RACK AND FENDER MOUNT
- SEAT COLLAR SIZE: 29.6MM
- FRONT DERAILLEUR: 28.6 CLAMP ON (SPACERS **INCLUDED FOR 34.9 CLAMP)**
- MAXIMUM CHAINRING SIZE: 1X-48T: 2X-50/34T
- MAXIMUM REAR ROTOR SIZE: 160MM
- REAR WHEEL THROUGH AXLE SPEC: M12 X 1.75P X 174L
- FORK RAKE: 45MM
- SEATPOST SIZE: 27.2MM
- CABLE ROUTING: INTERNAL, DI2 COMPATIBLE
- **HEADSET SIZE:** SHIS DESCRIPTION ZS44/28.6 ZS56/40
- BOTTOM BRACKET TYPE: 68MM PF30 BB SHELL (ADAPTORS REQUIRED FOR BSA TYPE BBS)
- BRAKE MOUNT TYPE: FLAT MOUNT
- REAR WHEEL SPACING: 12X142MM
- MAX TIRE SIZE: 700X50C; 650B X 2.0
- LIFETIME WARRANTY

:RLT 9 STEEL

	(B) T	LENGTH CONSEL	ATUBELEN C HO	ATONIAL COLOR PROVIDE	MCENTER WH	ELLBASE (F) BB	BROR GIVE	ADTUBELE	ADTUBE AND	ALE ANGINGT	HOVERHE	icht in st
47cm	510	470	435	583	1008	75.0	110	70.0°	74.5°	735	365	543
50cm	525	500	435	589	1015	75.0	125	70.5°	74.0°	757	367	558
53cm	545	530	435	600	1025	75.0	145	71.0°	73.5°	781	375	579
56cm	565	560	435	611	1038	70.0	165	71.5°	73.0°	809	384	597
59cm	585	590	435	626	1053	70.0	185	72.0°	73.0°	835	394	615
62cm	605	620	435	635	1062	70.0	205	72.5°	72.5°	860	406	636



***** **5-STAR LTD**

DRIVETRAIN: FORCE XPLR AXS DRIVETRAIN: GRX 800 FORK: NINER CARBON WHEELS: STAN'S CARBON

***** 5-STAR

FORK: NINER CARBON WHEELS: STAN'S CARBON

**** **4-STAR**

VETRIC (MM)

DRIVETRAIN: GRX 400 FORK: NINER CARBON WHEELS: DT SWISS

$\star\star\star$ **3-STAR LTD**

DRIVETRAIN: RIVAL 1 XPLR AXS DRIVETRAIN: RIVAL 1 FORK: NINER CARBON WHEELS: DT SWISS

3-STAR FORK: NINER CARBON WHEELS: DT SWISS

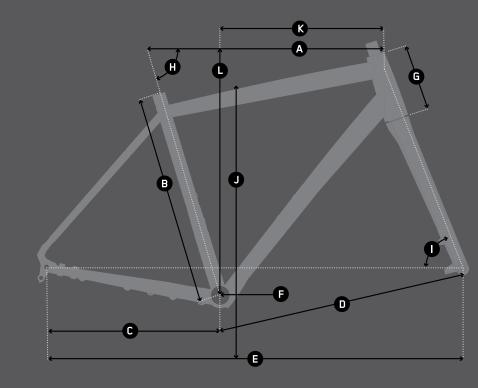
 $\star\star\star$

$\star\star$ 2-STAR

DRIVETRAIN: APEX 1 FORK: NINER CARBON WHEELS: NINER ALLOY

- 2 INNER TRIANGLE BOTTLE MOUNTS, RACK AND FENDER MOUNTS
- SEAT COLLAR SIZE: 31.8
- FRONT DERAILLEUR: 34.9 CLAMP ON
- MAXIMUM CHAINRING SIZE: 1X-48T; 2X-50/34T
- MAXIMUM REAR ROTOR SIZE: 160MM
- REAR WHEEL THROUGH AXLE SPEC: M12 X 1.75P X 174L
- FORK RAKE: 45MM
- SEATPOST SIZE: 27.2MM
- CABLE ROUTING: INTERNAL, FULL SLEEVE GUIDES; DI2 COMPATIBLE
- HEADSET SIZE: SHIS DESCRIPTION IS42/28.61 IS52/40
- BOTTOM BRACKET TYPE: 68MM PF30 BB SHELL (ADAPTORS REQUIRED FOR BSA TYPE BBS)
- BRAKE MOUNT TYPE: FLAT MOUNT
- REAR WHEEL SPACING: 12X142MM
- MAX TIRE SIZE: 700X50C; 650B X 2.0
- LIFETIME WARRANTY

C HORTOWTA CHANSTAY UN STANDOVER HEIGHT (B) SEATURE ENGTH IS HEADINE LASTH HN HEADTUBE MILE IN SEATURE MELE (D) FROM CENTER (E) WHELE ASE (A) TI LENGTH (F) BB DROP WSTACK 47cm 510 430 435 582 1005 75.0 105 70.0° 74.5° 705 361 537 50cm 558 525 460 435 589 75.0 125 70.5° 74.0° 728 365 1012 53cm 435 71.0° 73.5° 374 578 545 490 599 1023 75.0 145 753 56cm 565 520 435 610 1036 70.0 165 71.5° 73.0° 780 383 594 59cm 585 550 435 625 1051 70.0 185 72.0° 73.0° 805 397 615 62cm 605 580 435 634 1060 70.0 205 72.5° 72.5° 830 407 636



:RLT 9

5-STAR

DRIVETRAIN: GRX 800 Fork: NINER CARBON Wheels: STAN'S CARBON

4-STAR

DRIVETRAIN: GRX 400 Fork: NINER CARBON WHEELS: DT SWISS **3-STAR** DRIVETRAIN: RIVAL 1 FORK: NINER CARBON WHEELS: DT SWISS CARENT STAR

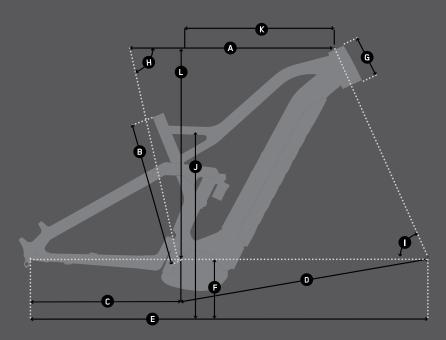
- FRAME FITTINGS AND MOUNTS: 1 BOTTLE CAGE IN FRONT TRIANGLE
- MAXIMUM FRONT SUSPENSION: 160MM
- SHOCK SIZE: 185X55MM TRUNNION
- SUGGESTED SHOCK SAG: 30% (16.5MM)
- SEAT COLLAR SIZE: 34.9MM
- PIVOT BEARING SPECS: (8X) 24 X 15 X 5MM ENDURO BO MAX, (2X) 24 X 12 X 6MM ENDURO BO MAX, (2X) 22 X 10 X 6MM ENDURO DOUBLE ROW PIVOT BEARINGS
- MAXIMUM CHAINRING SIZE: 36T
- ISCG COMPATIBILITY: BOSCH GEN4
- MAXIMUM REAR ROTOR SIZE: 203MM
- REAR SUSPENSION TRAVEL: 150MM
- FORK OFFSET: 44MM
- SHOCK MOUNTING HARDWARE: UPPER M10 X 21MM TRUNNION, LOWER M8 X P1.25 X 60MM
- SEATPOST SIZE: 30.9MM
- CABLE ROUTING: INTERNAL
- HEADSET SIZE: SHIS DESCRIPTION ZS44/28.6 | ZS56/40
- CHAINRING CAPABILITY: BOSCH GEN4
- BRAKE MOUNT TYPE: POST MOUNT
- REAR WHEEL SPACING: 12X148MM
- MAX TIRE SIZE: 29 X 2.6
- LIFETIME WARRANTY

:RIP e9

3-STAR

DRIVETRAIN: SX EAGLE Fork: ZEB WHEELS: STAN'S

		~	ENGTH B SEP	TUBE LEN	ETH ERO	AINSTAT	EL BASE	JROP HE	ADTUBE LEW	OTUBE AND	TUBE AND	E HOVER HE	ach stack
(M)		(P)	(প) ি	્રે	৩`	હે	હો	હે	ભે	Ŋ	্য হ	Æ,	ىڭ ر
ЕLIР СНІР НІGH МОDE (MM)	FORK TRAVEL (MM)*	160	160	160	160	160	160	160	160	160	160	160	160
нідн	SM	580	419	449	759	1208	28.0	110	65.0°	76.6°	730	430	628
снір	MD	602	445	449	781	1230	28.0	115	65.0°	76.6°	749	450	633
FLIP	LG	624	483	449	803	1253	28.0	120	65.0°	76.6°	776	470	638
(M)													
FLIP СНІР LOW MODE (MM)	FORK TRAVEL (MM)*	160	160	160	160	160	160	160	160	160	160	160	160
LOW	SM	582	419	449	761	1208	34.0	110	64.5°	76.0°	725	425	632
СНІР	MD	604	445	449	783	1231	34.0	115	64.5°	76.0°	744	445	637
FLIP	LG	626	483	449	805	1253	34.0	120	64.5°	76.0°	771	465	641



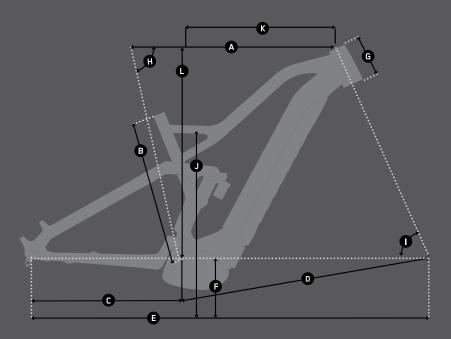
- FRAME FITTINGS AND MOUNTS: 1 BOTTLE CAGE IN FRONT TRIANGLE
- MAXIMUM FRONT SUSPENSION: 180MM
- SHOCK SIZE: 205X65MM TRUNNION
- SUGGESTED SHOCK SAG: 30% (19.5MM)
- SEAT COLLAR SIZE: 34.9MM
- PIVOT BEARING SPECS: (8X) 24 X 15 X 5MM ENDURO BO MAX, (2X) 24 X 12 X 6MM ENDURO BO MAX, (2X) 22 X 10 X 6MM ENDURO DOUBLE ROW PIVOT BEARINGS
- MAXIMUM CHAINRING SIZE: 36T
- ISCG COMPATIBILITY: BOSCH GEN4
- MAXIMUM REAR ROTOR SIZE: 203MM
- REAR SUSPENSION TRAVEL: 170MM
- FORK OFFSET: 44MM
- SHOCK MOUNTING HARDWARE: UPPER M10 X 21MM TRUNNION, LOWER M8 X P1.25 X 60MM
- SEATPOST SIZE: 30.9MM
- CABLE ROUTING: INTERNAL
- HEADSET SIZE: SHIS DESCRIPTION ZS44/28.6 | ZS56/40
- CHAINRING CAPABILITY: BOSCH GEN4
- BRAKE MOUNT TYPE: POST MOUNT
- REAR WHEEL SPACING: 12X148MM
- MAX TIRE SIZE: 27.5X2.8 REAR / 29X2.6 FRONT
- LIFETIME WARRANTY

:WFO e9

3-STAR

DRIVETRAIN: SX EAGLE Fork: ZEB WHEELS: STAN'S

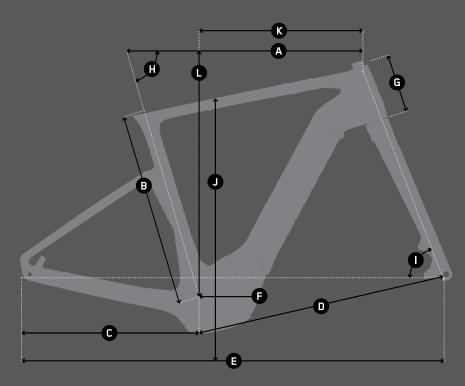
		CATTLENGTH CTHORTOTRE CHAPTER AND CHAPTER													
(MM)		(P)	ભે	્રે	৩`	હે	હો	હે	ભે	Ŋ	্য হ	Æ.	ACH STACT		
FLIP СНІР НІGH MODE (MM)	FORK TRAVEL (MM)*	180	180	180	180	180	180	180	180	180	180	180	180		
нісн	SM	579	419	449	778	1228	14.0	110	64.0°	76.5°	743	430	627		
снір	MD	601	445	449	800	1250	14.0	115	64.0°	76.5°	758	450	631		
FLIP	LG	621	483	449	820	1270	14.0	115	64.0°	76.5°	788	470	631		
FLIP CHIP LOW MODE (MM)															
море	FORK TRAVEL (MM)*	150	150	150	150	150	150	150	150	150	150	150	150		
LOW	SM	581	419	449	780	1229	20.0	110	63.5°	76.0°	737	425	630		
СНІР	MD	603	445	449	802	1251	20.0	115	63.5°	76.0°	752	445	635		
FLIP	LG	623	483	449	822	1271	20.0	115	63.5°	76.0°	782	465	635		



Anne

- BOSCH GEN 4 ISCG COMPATABILITY
- 2 INNER TRIANGLE BOTTLE MOUNTS, RACK AND FENDER MOUNTS, ACCESSORY MOUNTS ON FORK
- MAXIMUM CHAINRING SIZE: 44T
- MAXIMUM REAR ROTOR SIZE: 180MM
- REAR WHEEL THROUGH AXLE SPEC: M12 X 1.75P X 180MM
- FORK RAKE: 45MM
- SEATPOST SIZE: 30.9MM
- CABLE ROUTING: INTERNAL, FULL SLEEVE GUIDES; DI2 COMPATIBLE
- HEADSET SIZE: SHIS DESCRIPTION IS42/28.61 IS52/40
- BRAKE MOUNT TYPE: POST MOUNT
- REAR WHEEL SPACING: 12X148MM
- MAX TIRE SIZE: 50C
- LIFETIME WARRANTY

IC HOREDWALCHANSTAY LN STANOVER HEAT B) SEATURE ENGTH IS HEATINE LINGTH IN HEADTUBE MILE IN SEATURE MELE ID FRONT CENTER (E) WHELPASE (A) TIENETH (F) BB DROP (L) STACK 444 50cm 531 444 593 1032 75.0 100 70.5° 74.0° 760 371 558 53cm 553 474 444 606 1049 75.0 117 71.0° 73.5° 781 382 576 IETRIC (MM) 56cm 502 444 622 75.0 143 71.5° 73.0° 809 394 598 577 1062 75.0 163 73.0° 409 618 59cm 598 532 444 637 1078 72.0° 834



*o*nmer

RLT e9 RDO



DRIVETRAIN: GRX 600 Fork: NINER CARBON WHEELS: DT SWISS







WE ARE NINERDS







NINERDS AT YOUR SERVICE

SMALL IN NUMBER BUT STRONG IN SPIRIT, WE'RE A FUN GROUP OF PASSIONATE OUTDOOR PEOPLE. BASED IN BEAUTIFUL FORT COLLINS, COLORADO, WE ENJOY ACCESS TO MILES OF GRAVEL ROADS, MOUNTAIN BIKE TRAILS, AND ALL TYPES OF DIRT FOR RIDING OUR BICYCLES. AND WHEN WE'RE NOT RIDING, FIND US FISHING IN THE POUDRE RIVER, SIPPING A BEER AT THE LOCAL BREWERIES, OR CAMPING, CLIMBING, AND HIKING IN NEARBY WILDERNESS AREAS.

WE MAKE RIDING ON DIRT BETTER, PERIOD. IT'S OUR ONE AND ONLY LOVE, OUR HEART AND SOUL OUT ON THE TRAIL OR THE ROAD LESS TRAVELED. WE ARE 100% COMMITTED TO IMPECCABLE DESIGNS & EXQUISITE RIDE QUALITY. IT'S A DEDICATION WE STRIVE TO SHARE WITH YOU ON EVERY RIDE.

HAVE A QUESTION? CONTACT US AT **INFO@NINERBIKES.COM** NINER BIKES 1825 SHARP POINT DR., #110 FORT COLLINS, CO 80525



NINERBIKES.COM